

Renesas standalone programmer

PG-FP6

https://www.renesas.com/pg-fp6

Standalone programmer best suitable for mass production and field programming

The PG-FP6 is a tool that can be used in a user system to write a program to Renesas microcomputer, verify the written program, and erase the written program. This is a standalone tool allowing high-speed writing. It also supports a wide range of microcomputer families.

✓ RA Family ✓ RX Family ✓ RISC-V MCU ✓ RH850 Family ✓ Renesas SynergyTM ✓ V850 Family ✓ SuperH Family ✓ 78K Family ✓ R8C Family

Main features

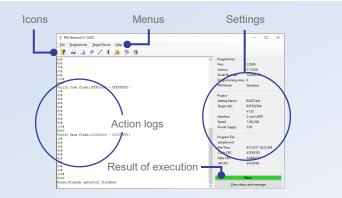
- High-speed programming of MCUs by the PG-FP6 for reduced production times
- Control panel suitable for stand-alone operation
- · Simple and user-friendly GUI, FP6 Terminal
- Support for high-volume programming by gang programming with the use of multiple PG-FP6s
- · Security Enhancement against theft of program files and the PG-FP6 main unit
- · Security slot for theft prevention
- Useful functions for production line: programming using by buttons and automatic programming Able to use USB power: convenient for **programming in the field**



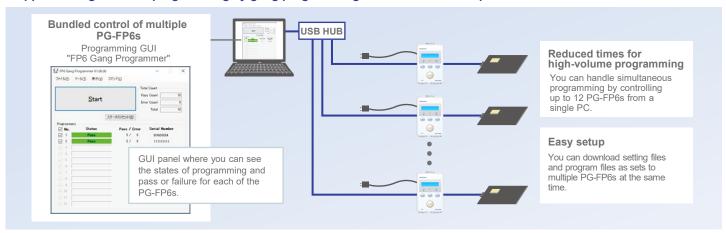
Control panel suitable for stand-alone operation



User-friendly GUI (FP6 Terminal)



Support for high-volume programming by gang programming with the use of multiple PG-FP6s

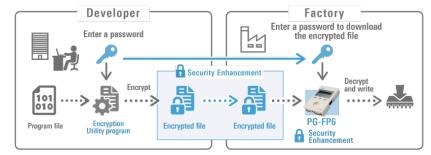


renesas.com 2024.11

Security Enhancement against theft of program files and the PG-FP6 main unit

Security for the program files and theft of the PG-FP6 unit itself is strengthened with the following functions: encrypting of program files, saving of encrypted data to the PG-FP6 unit, and writing of a program while simultaneously decrypting it.

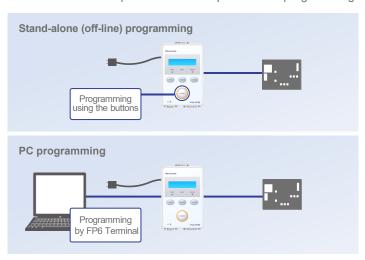
*The program file encryption function can be run by using the encryption utility program (RPE.exe) from the command line. The file is among those installed by the FP6 Terminal installer.

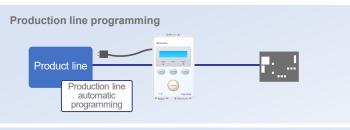


Rich programming methods usable according to the purpose

You can choose the programming method according to the purpose. For example, you can start programming manually with a button press or automatically.

The PG-FP6 can be powered via USB port for field programming.







Specifications

Product package contents	PG-FP6, GND cable, USB cable, Target cable, Power supply adapter*1
External dimensions	140 × 90 × 30 mm (protruding parts excluded)
Weight	Approximately 245 g
Host PC interface	Target host PC: Refer to section 1.5, Operating Environments. USB connector: USB 2.0 (mini-B type) Serial port: 9-pin D-Sub male port for RS-232C
Target interface	15-pin D-Sub female target connector Power supply: 1.8 V to 5.5 V, 500 mA max.
Remote interface	15-pin D-Sub female remote connector Interface level: 3.3 V
Operating power supply	Supplied via the power adapter (5 V, 2 A): recommended USB-bus power supply (VBUS 4.5 V min./500 mA max.)
USB cable	Approximately 2 m
Target cable	14-pin type: Cable length: Approximately 42 cm
GND cable	Approximately 1 m

^{*1} The power adapter that comes with the PG-FP6 varies with the region where it is to be used.

Security functions of the PG-FP6 main unit	Pattern authentication when the main unit is started Password authentication when the settings of the security function are changed A limit on the number of times authentication can be attempted Reading of RPE files Restricting the operation of the PG-FP6 main unit (in terms of the number of times the target device can be programmed and restriction of the execution of commands) Encrypting the data stored in the PG-FP6 main unit
Selectable programming environment	Up to eight target environments are selectable for the programming area (384 MB max)
Target devices	RA, RL78, RX, RISC-V MCU, RH850, Renesas Synergy™, V850*², SuperH, 78K*², R8C, Some special-purpose Ics
Communication interface	CSI, CSI-H/S, UART, FINE, SWD
Operating environment	Windows [®] 11 Windows [®] 10 (32- and 64-bit versions)

Video

Tutorial videos for microcontrollers are available:

For RA Family For RL78 Family For RX Family

www.renesas.com/ra-how-to-video www.renesas.com/rl78-how-to-video www.renesas.com/rx-how-to-video

? FAQ

en-support.renesas.com/knowledgeBase

Community community.renesas.com

renesas.com

Renesas Electronics Corporation | Toyosu foresia 3-2-24, Toyosu, Koto-ku, Tokyo. 135-0061, Japan | www.renesas.com

Trademarks

Renesas and Renesas logo are trademarks of Renesas Electronics Corporation. All trademark and registered trademark are the property of their respective owners.

Contact information

For further information on a product technology, to most up-to-date version of a document, or your nearest office, please visit www.renesas.com/contact/

^{*2} Singular power supply flash memory