

POWER PRODUCTS

Empowering innovation with Renesas broad range of power products and solutions to help solving the toughest customers' challenges



GET POWERED BY RENESAS

Renesas offers a comprehensive portfolio of power management ICs and module solutions across the widest range of power requirements, making us the premier power partner for your most challenging design needs.



- Trusted, highly reliable, best-in-class power solutions
- Reference designs and tools that accelerate time-to-market
- Solutions that seamlessly connect to our industry-leading MCUs and MPUs



CONTENTS

Discrete Power Devices

- Product Portfolio 3
- Key Products 4
Industrial
- Product Portfolio 10
- Key Products 11
- Application Solutions
- Look-up Table with Power Attached

Automotive

- Product Portfolio	38
- Key Products	39
- Application Solutions	41
- Look-up Table with Power Attached	50

PRODUCT PORTFOLIO Discrete Power Devices

Renesas offers a comprehensive lineup of discrete and power devices tailored for today's industrial, automotive and consumers needs.

Our new REXFET Low and Medium Voltage MOSFET exploits Split-Gate technology to enhance both efficiency and power density in a cost-effective way, making them ideal for Motor Drive, Automotive 48V bus power delivery and conversion, server power supplies, and many other DC-DC related applications. Our cutting-edge GaN devices take power density to new levels, offering outstanding switching speeds and reduced energy loss for infrastructure and computing market, e-Mobility applications, solar inverters, and Mass Market charging solutions.

Whether it's motor control, power conversion, or energy infrastructure, Renesas delivers the next generation of discrete that push the boundaries of performance and efficiency.



KEY PRODUCTS Low and Medium Voltage MOSFET

Renesas new REXFET product family utilizing split gate technology achieve higher power density and efficiency and cost-effectiveness.

REXFET technology

- Split Gate (Shielded Gate) with narrow pitch technology
- Spit Gate
- Reduced gate-drain capacitance and gate resistance
- Higher power density and lower losses
- Improved long-term ruggedness and reliability
- Automotive AECO and Industrial JEDEC qualified
- Suitable for both Motor Drive and Data Center / DC-DC applications
- Available in 3x3, 5x6, TOLL, TOLG packages

REXFET-1 100V N-channel MOSFET in TOLL/TOLG Package

Features

- AEC-Q101 Qualified product & PPAP support
- Automotive and industrial application
- 60% space reduction compared to D2PAK-7
- Low Rds(on) to minimizing conduction loss
- High current capability with TOLL/TOLG package
- Standard Level gate threshold (VGS(th) = 2V 4V)
- Best cost-performance combination with split gate technology


Benefits

- Standard package and pin out, allows for drop-in replacement
- TOLL w wettable flank for optical inspection
- High Efficiency, High Power, Low heat dissipation cost
- Easy to choose the best-fit for system needs

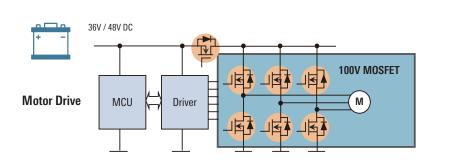
Typical Applications

- 36V and 48V system
- Automotive:
 - 2- & 3-wheeler, E-bike, LEV, golf-cart, Forklift, OBC (DC-DC), etc.
- Industrial:

 DC motor drive, gardening tool, drones, robotics, battery charger, telecom Battery Protection Unit / hot swap, etc.



TOLG



TOLL



ANL4 40V N-channel MOSFET in SO8-FL 5x6 Package

Features

Benefits

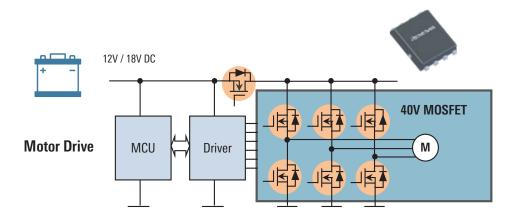
- AEC-Q101 Qualified product & PPAP support
- Automotive and industrial application
- Small 5x6 S08-Flat Lead package with copper clip
- Low Rds(on) to minimizing conduction loss
- Low input capacitance & Stable switching capability
- Standard Level gate threshold (VGS(th) = 2V 4V)
- Lower surge and ringing voltage

- Standard package and pin out, allows for drop-in replacement
- Easy to design, Easy to use
- High Efficiency, High Power, Low heat dissipation cost
- Easy to choose the best-fit for system needs

Typical Applications

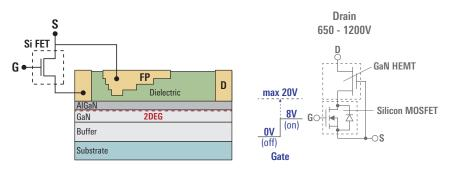
- 12V and 18V system
- Automotive:
 - Electric Power Steering (EPS), Electric Braking (ABS), Injection system
 - Pump, Fans, Ventilation, Seat Adjustment, Sunroof, etc.
- Industrial:
 - DC motor drive, power tool, robotics, etc.

Part No.	Package	VDSS	ID	Ron (max.)	Qg (typ.)
RBA100N04DANS-4UB02	5x6 (SO8-FL)	40V	100A	2.0mΩ	82nC
RBA100N04DANS-4UA02	5x6 (SO8-FL)	40V	100A	2.3mΩ	60nC
RBA80N04DANS-4UB03	5x6 (SO8-FL)	40V	80A	3.0mΩ	54nC
RBA80N04DANS-4UA04	5x6 (SO8-FL)	40V	80A	3.5mΩ	40nC
RBA50N04DANS-4UB05	5x6 (SO8-FL)	40V	50A	5.0mΩ	32nC
RBA50N04DANS-4UA06	5x6 (SO8-FL)	40V	50A	5.8mΩ	24nC
RBA30N04DANS-4UB10	5x6 (SO8-FL)	40V	30A	10mΩ	17nC



key products **GaN**

Renesas is at the forefront of semiconductor innovation with its advanced GaN (Gallium Nitride) HEMT power devices, delivering cutting-edge performance for next-generation applications. Our GaN solutions are engineered to offer ultra-fast switching speeds, dramatically increased power density, and lower energy losses, making them ideal for high-efficiency power conversion.



Renesas Cascode D-GaN: Cross-section and device structure

- Renesas D-Mode GaN (Depletion-mode Gallium Nitride) devices deliver unmatched performance while simplifying your design process.
- Pair seamlessly with standard MOSFET drivers, our GaN technology significantly reduces R&D time, accelerating your path to market.
- Built for reliability, Renesas GaN devices are rigorously qualified to meet JEDEC industrial standards and AEC-Q101 automotive certifications.
- Ensuring top-tier performance across a wide range of demanding applications.

Widest GaN package offering in the market – Multiple R_{DS(ON)} ratings per package for scaling



PUFN56	PUFN88	10-220	D ² PAK	IULI	IOLL	10-247-3	10-247-4	UDPAK
480 mΩ	240 mΩ	150 mΩ	50 mΩ	72 mΩ	72 mΩ	50 mΩ*	50 mΩ	< 20 mΩ
240 mΩ	150 mΩ	92 mΩ			50 mΩ	35 mΩ*	35 mΩ	
150 mΩ	92 mΩ	72 mΩ			35 mΩ	15 mΩ		
	72 mΩ							

*: Includes AEC-Q101

TP65H070G4RS - 650V GaN FET

$70m\Omega$, TOLT Package

Features


- Gen IV technology
- JEDEC-qualified GaN technology
- Robust design, defined by
 - Wide gate safety margin
 - Transient over-voltage capacity
- Very low Q_{RR}
- Reduced crossover loss
- Top-side cooling
- RoHS compliant, Halogen-free packaging

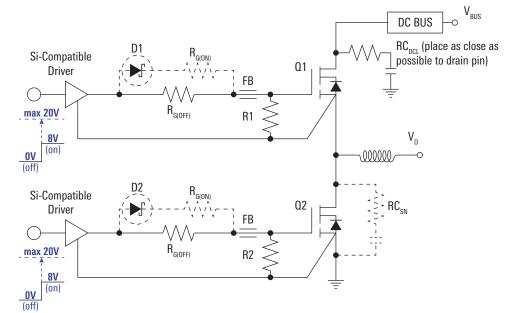
Benefits

- Achieved increased efficiency in both hard and soft switching circuits
 - Increased power density
 - Reduced system size and weight
 - Overall lower system cost
- Easy to drive with commonly-used gate drivers
- GSD pin layout improves high speed design

Typical Applications

- Datacom
- Broad Industrial
- PV Inverter
- Servo motor
- Computing





key products **GaN**

TP65H035G4QS, TP65H050G4QS, TP65H070G4QS - 650V GAN FET

$35/50/70m\Omega$, TOLL Package

• JEDEC qualified GaN technology

• Robust design, defined by

• Reduced crossover loss

• Very low Q_{RR}

return path

• Wide gate safety margin

• Dynamic RDS(on)eff production tested

Transient over-voltage capacity

• Kelvin source for low inductance gate

Features

Benefits

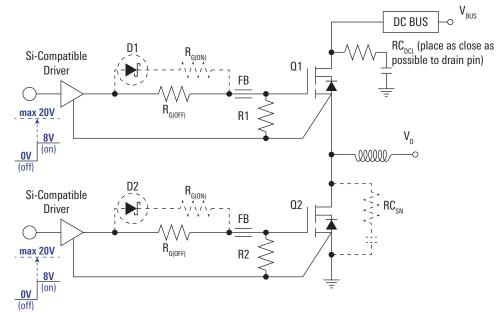
- Enables AC-DC bridgeless totem-pole PFC designs
 - Increased power density
 - Reduced system size and weight
 - Overall lower system cost
- Achieved increased efficiency in both hard and soft switching circuits
- Easy to drive with commonly-used gate drivers
- GSD pin layout improves high speed design
- Pin-to-pin drop-in with e-mode GaN

Typical Applications

• Infrastructure

- Broad Industrial
- PV Inverter
- Servo motor





TP65H480G4JSGB - 650V GAN FET

480mΩ, 5x6 PQFN

Features

- Gen IV technology
- JEDEC-qualified GaN technology
- Robust design, defined by
 - Wide gate safety margin
 - Transient over-voltage capacity
- \bullet Very low Ω_{RR}
- Reduced crossover loss
- RoHS compliant, Halogen-free packaging

Benefits

- Achieved increased efficiency in both hard and soft switching circuits
 - Increased power density
 - Reduced system size and weight
 - Overall lower system cost

DC Bus ()

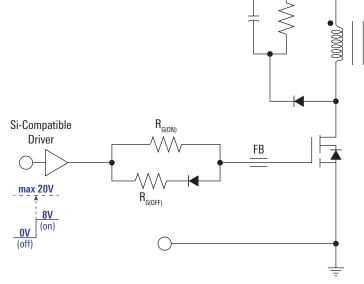
- Easy to drive with commonly-used gate drivers
- GSD pin layout improves high speed design

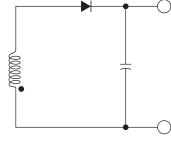
Typical Applications



- Power adapters
- Low Power SMPS
- Lighting

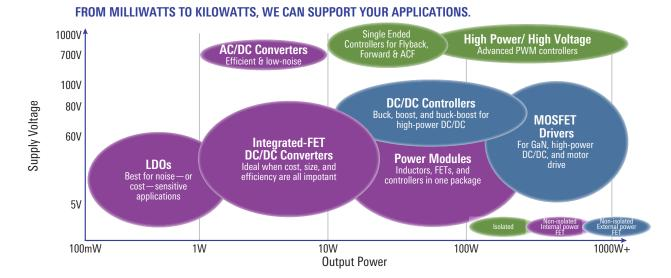






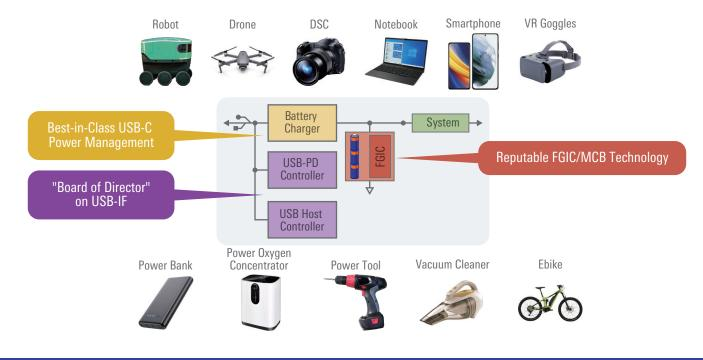
PRODUCT PORTFOLIO Complete Industrial Power Solutions

Renesas offers an extensive portfolio of high-performance power solutions for processors, controllers, DSPs, FPGAs, CPLDs, DDR memory, and other loads in your system. Whether you need standard linear regulators, highly flexible DC/DC converters, or fully integrated power modules, our products are tailored to meet your design challenges.

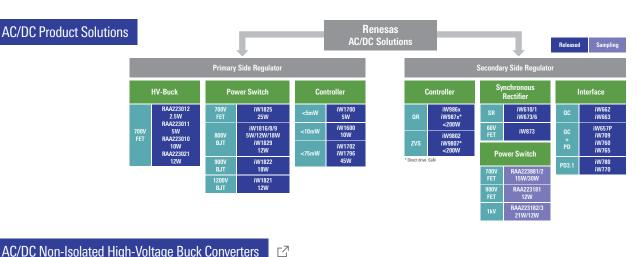


PRODUCT PORTFOLIO Complete Industrial Battery Management Solutions

Renesas offers a full range of high-performance solutions for charger ICs, USB-PD applications, fuel gauge ICs, and battery frontend ICs to cover consumer, computing, and industrial applications using batteries from one cell to many cells. Renesas battery management solutions are backed by tested reference designs and strong application support. Our products can address your design challenges and increase your battery performance.



KEY PRODUCTS AC/DC Power Conversion



AC/DC Non-Isolated High-Voltage Buck Converters

- Non-isolated buck makes AC/DC design easy
 - Eliminates power transformer
- Also supports isolated flyback topologies
- Features
 - Non-isolated buck makes AC/DC design easy by eliminating power transformer.
 - Also supports flyback topologies (isolated and non-isolated).
 - Pin-to-pin compatibility with most popular AC-DC parts
 - Low standby power (5 to 30 mW)

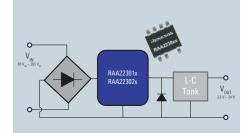
- Renesas quiet light-load PFM mode • No audible noise, even at light load
- Low standby power: 5 to 30mW

Benefits

- Improved performance compared to major competitors with respect to EMI, light-load mode power consumption, and low-voltage regulation
- No audible noise
- Low EMI (conducted & radiated)
- Supports 3.3V or 5V output directly; no 2nd-stage LDO needed.

- Low EMI (conducted and radiated)
- Supports 3.3V or 5V output directly.
 - No second-stage LDO needed.

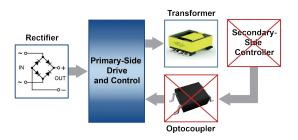
Block Diagram



Part No.	Typical Output Power (Max.)	Power Supply Topology	No-Load Standby Power	Driver Type	Key Features	Package
RAA223012	2.5W	Non-Isolated Buck & Flyback	< 10mW	Integrated 700V MOSFET	Low EMI, no audible noise, supports 3.3V or 5V output directly; no second-stage LDO needed.	TSOT23-5, SOIC-8
RAA223011	5W	Non-Isolated Buck & Flyback	< 10mW	Integrated 700V MOSFET	Low EMI, no audible noise, supports 3.3V or 5V output directly; no second-stage LDO needed.	TSOT23-5, SOIC8-7, SOIC-8
RAA223010	10W	Non-Isolated Buck & Flyback	< 15mW	Integrated 700V MOSFET	Low EMI, no audible noise, supports 3.3V or 5V output directly; no second-stage LDO needed.	SOIC8-7
RAA223021	12W	Non-Isolated Buck & Flyback	< 20mW	Integrated 700V MOSFET	Low EMI, no audible noise, supports 3.3V or 5V output directly; no second-stage LDO needed.	SOIC8-7

PrimAccurate[™] Digital Primary-Side Regulation Technology

- Patented digital primary-side control technology
 - Provides highly accurate voltage and current control.
- Uses digital compensation loop; no external compensation required.
- Reduced BOM count enables higher MTBF.
 - · Eliminates secondary-side feedback and regulation components.
- · Lower total BOM count yields higher reliability.



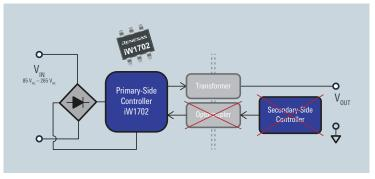
KEY PRODUCTS AC/DC Power Conversion

iW1702 – 45W *PrimAccurate™* Primary-Side Isolated Flyback Controller

Features

- 79kHz switching frequency
- Adjustable light-load mode
 - Enables faster/slower transient response and higher/lower no-load power.
- < 75mW with fast DLR, < 30mW with fast DLR using iW676 w/AVP
- Adaptive multi-mode control enables high efficiency across all load steps.
- Single-point fault protection against AC line voltage brown-out
- Output short-circuit and over-voltage protection

Block Diagram

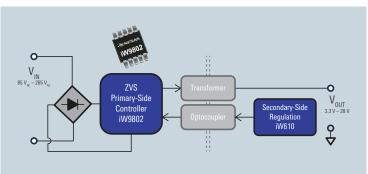


iW9802 – ZVS Primary-Side Controller

Features

- Switching frequencies up to 200kHz
- Renesas patented adaptive zero voltage switching (ZVS) technology reduces power loss and enables high power density solutions to 100W+.
- Adaptive multi-mode control enables high efficiency across all load steps.
- Multiple protection features for over-current, over-voltage and over-temperature
- Works with a wide variety of third-party controllers, including the industrystandard TL431, to implement fixed-voltage or adjustable output power supplies for RapidCharge applications.

Block Diagram



Benefits

2

- Compact BoM thanks to *PrimAccurate™* technology for primary-side regulation
- Eliminates secondary-side regulation components:
 Optocoupler, voltage reference, and passives
- Digital compensation loop: no external compensation required.
- No audible noise across entire operating range

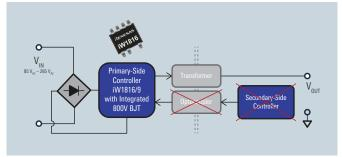
- Compact BoM enabled by high switching frequency
 - Reduced transformer size
 - Overall smaller solution size
 - High power density
- <20mW no-load power capable</p>

iW1816, iW1819: *AccuSwitch™* AC/DC PWM ICs with Integrated High-Voltage Switch

Features

- PWM controller and 800V BJT in one package
 - iW1816: 5W output; iW1819: 18W output
- Optimized to start into high capacitance loads up to 6,000µF.
- Meets stringent energy regulations
 - High light-load and active-mode efficiency
 - < 30mW no-load with fast dynamic load response
- Low-cost SOIC-7 package (iW1816), innovative 10-lead SOIC batwing package (iW1819) for high-voltage isolation, small footprint, and enhanced thermal performance

Block Diagram

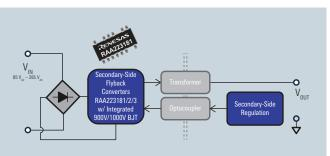


RAA223181/2/3 12W *AccuSwitch™* Isolated Secondary-Side Flyback Converters

Features

- 12W output power, integrated 900V MOSFET (RAA223181)
- 12W output power, integrated 1000V MOSFET (RAA223182/3)
- Highly accurate secondary-side regulation
- Programmable constant frequency DCM operation (recommended range 50kHz ~100kHz), suitable for PLC communication
- Frequency doubling for heavy load operation up to 12W, < 100ms
- Protection features: SCP, OLP, VinUV, VinOVP, VccOV, VccUV, OTP

Block Diagram



Benefits

Z

- *PrimAccurate™* technology: Primary-side regulation eliminates secondary-side regulation components.
 - Optocoupler, voltage reference, and passives
 - Digital compensation loop: No external compensation required.
- EZ-EMI[™] technology
 - Reduced EMI: Simplify input filtering for lower cost.
 - Power BJT: Soft switching further reduces EMI.

Benefits

ď

- Valley switching for best efficiency and EMI across full load range
- Low standby power < 150mW
- Renesas patent-pending CapSaver[™] reduces cost and standby power.
- Built-in inrush current limiter
- Eliminates 450V input capacitor to reduce BOM cost.
- Eliminates cap balancing resistors.

KEY PRODUCTS Analog Controllers

High Voltage/High Current for Today's Power Demands

Dual-Output Analog Controllers

80V Dual Phase Buck Controllers for Si and GaN FETs ISL81802 /ISL81806

Features

Benefits

- Integrated CC/CV controller and driver
- Supports single or dual outputs.
- Supports multi-chip paralleling and phase interleaving.
- Wide switching frequency range: 100kHz to 2MHz
- Selectable among PWM/DE/Burst modes.
- Shoot-thru protection, OCP, OVP, OTP, UVP
- ISL81806 with optimized gate drive for GaN FETs

- Wide input and output voltage range to address various application demands
- Flexible design with two independent outputs or one output with two interleaved phases
- Parallel operation to support high power applications; up to 6 interleave phases >1kW total power
- High side current sense enables accurate current monitoring and secure OCP and SCP.
- Current mode control for fast response
- High power density, high efficiency, lower-cost design with GaN

ISL81802 Evaluation Board



Evaluation Board with 2 cascaded ISL81802 (4-phase), 12V/40A Output

[]

ISL8180x: Multi-Output and Multiphase Analog Controllers

Industry's first bidirectional 80V buck-boost controller

- CV/CC for both input and output
- Wide programmable frequency range: 100kHz to 2MHz
- Current sharing for parallel operation
- Supports on-the-fly setting changes including the current flow.
- High reliability with OVP, OCP, OTP, UVLO protection

Battery Backup System AC/DC or DC/DC Vbat Vbat Vbat 400W Bidirectional DC/DC

ISL81801

☑ 80V Bidirectional Buck-Boost Controller

Features

- Wide VIN range: 4.5V to 40V/60V/80V
- Wide Vout range: 0.8V to 40V/60V/80V
- Current sharing with cascade phase interleaving
- External bias option for higher efficiency
- Selectable PWM/DEM/burst mode operation
- 32 Ld 5*5mm TQFN or 38 Ld 9.7*4.4mm HTSSOP

ISL81801 Evaluation Board



ISL81801 Evaluation Board, 80V Bi-Directional Buck-Boost controller with Current Sharing

- High-side current sensing for accurate input and output current monitoring and secure OCP and SCP
- Current mode control for fast response
- Bidirectional operation to manage energy flow in two directions
- Supports customer supply chain management with P2P compatible product lineup from 40V to 80V.

Output	Part No.	Status	V _{IN} Range (V)	V _{OUT} Range (V)	Package	Topology	Technical Highlights
Dual	ISL81802	Released	4.5 to 80	0.8 to 76	32 Ld 5x5 TQFN 38 Ld HTSSOP	Buck	MOSFET controller
	ISL81806	Released	4.5 to 80	0.8 to 76	32 Ld 5x5 TQFN	Buck	GaN controller
	ISL81805	Released	4.5 to 80	5 to 80	32 Ld 5x5 TQFN	Boost	MOSFET controller
	ISL81807	Released	4.5 to 80	5 to 80	32 Ld 5x5 TQFN	Boost	GaN controller

KEY PRODUCTS Switching Regulators

Wide VIN Coverage

Benefits and Key Features

Robust & Reliable Performance

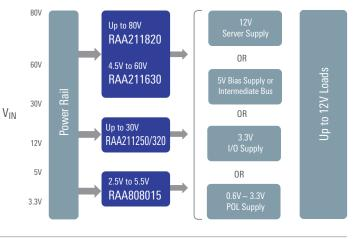
- P_{GOOD}, Enable function, adjustable soft start
- Extensive protection (OCP, OVP, OTP, SCP)
- External frequency synchronization

High Integration

- Integrated HS/LS FETs
- Internal compensation

Target Applications

- High-voltage single-board systems
- Industrial power systems
- Battery powered devices
- Telecommunication base stations
- POLs for high-performance DSPs, FPGAs, ASICs, and microprocessors



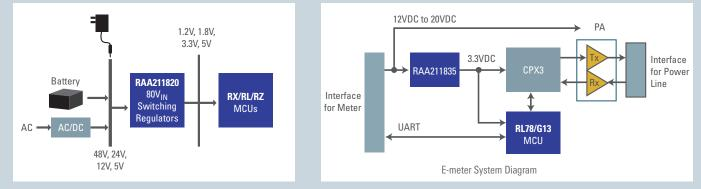
RAA211xxx IZ New 24V to 75V Sync Buck Regulator Family – Wide VIN Range

Common Features

- Integrated high-performance MOSFETs
- Programmable, fixed switching frequency up to 800kHz
- High-efficiency light-load operation
- IC can be biased from its own output to improve efficiency.
- Power Good, Soft Start, and Enable functions

Part No.	VIN Range	Rdson (High/Low) QFN	Rdson (High/Low) HTSSOP	IOUT	Package
RAA211250	4.5V to 30V	$70 \mathrm{m}\Omega/25 \mathrm{m}\Omega$	115m Ω /40m Ω	5A	
RAA211450	4.5V to 42V	75mΩ/25mΩ	115mΩ/40mΩ	5A	
RAA211630	4.5V to 60V	110mΩ/40mΩ	155mΩ/55mΩ	3A	20 Ld 3.5x4 QFN 16 Ld HTSSOP
RAA211820	4.5V to 75V	155mΩ/80mΩ	200mΩ/95mΩ	2A	
RAA211835	4.5V to 75V	155mΩ/NA	200mΩ/NA	3A	





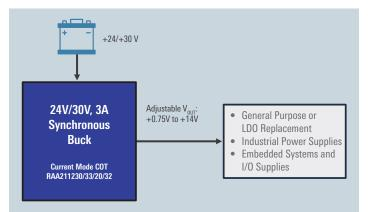
RAA211220/30/33 🖸 24V 8

□ 24V & 30V Pin Compatible Switching Regulators

Features

- Wide VIN range: 4.5V to 24V/30V, 3A maximum output current
- Low quiescent current: 400µA
- Protection features: Low-side over-current (LSOC) limit, input under-voltage lockout (UVLO), over-temperature protection (OTP), output under-voltage protection (OUVP) with hiccup mode
- Reference voltage (0.765/0.6V) output with 2% accuracy
- Current mode constant on-time (COT) control with internal compensation
- Package: 6-lead SOT-23

Block Diagram



Part No.	V _{IN} Range	IOUT	FB & Acc	Rdson (High/Low)	Fsw (Hz)	Control Mode	Package
RAA211230	4.5V to 24V	3A	0.765V±0.015V	$85 \mathrm{m}\Omega/45 \mathrm{m}\Omega$	500K		
RAA211233	4.5V to 24V	3A	0.6V±0.012V	$85 \mathrm{m}\Omega/45 \mathrm{m}\Omega$	1.4M	СоТ	TSOT23-6
RAA211320	4.5V to 30V	2A	0.765V±0.015V	150mΩ/75mΩ	450K		

Benefits

- Pin-compatible families

 RAA211230 24V input, 0.765 reference, 3A output 700 kHz
 - operation
 RAA211233 24V input, 0.6 reference, 3A output 1.4 MHz
 - operation
 RAA211320 30V input, 0.765 reference, 3A output 700 kHz operation
- Reduced BoM: Integrated HS and LS FETs plus internal control loop compensation
- Excellent transient response and load regulation.



TSOT23-6 2.9 x 2.8 mm

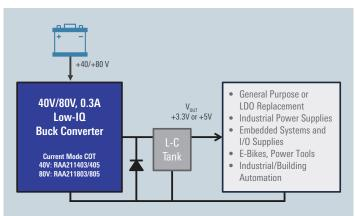
KEY PRODUCTS Low-Quiescent Current Switching Regulators

Renesas offers a tiny, easy-to-use, ultra-low quiescent current (IQ) buck regulator with a maximum input voltage of 40V (RAA21140x) or 80V (RAA21180x) and up to 300mA of output current with a fixed 3.3V or 5V output.

40V and 80V Low IQ Switching Regulator Family 2 Features

- Wide V_{IN} operation range: up to 40V/80V, 300 mA max. output current
- PFM control with internal compensation
- Multiple protection features: Over-current (OC) limit, input undervoltage lockout (UVLO), over-temperature protection (OTP), output over-voltage protection
- Ideal for linear regulator replacement
- Tiny TSOT23-5 package (2.9mm x 1.63mm)

Block Diagram



- Pin-compatible families of ultra-low quiescent current stepdown regulators:
 - RAA211803 80V input with 3.3V output
 - RAA211805 80V input with 5V output
 - RAA211403 40V input with 3.3V output
 - RAA211405 40V input with 5V output
 - IQ = 4/5.5µA at 40/80V, under no-load conditions, switching
 - IQ = 2.5/4.5µA at 40/80V, under no-load conditions, switching

KEY PRODUCTS Low-Dropout Regulators (LDO)

High Performance LDOs

RAA214250

□ 20V Wide Input Voltage Range, 500mA Linear Regulator

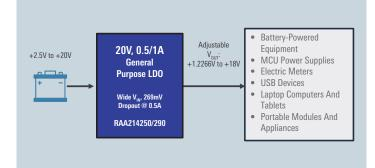
The RAA214250 is a cost-effective power device for Renesas RA, RL78, Synergy, and RX MCUs

Features

Wide input voltage range: 2.5V to 20V

- Output current up to 150mA
- Low ground current
- Adjustable and accurate output voltage from 1.2266V to 18V
- Low dropout voltage: 225mV typical at 150mA load
- Excellent line and load regulation
- \bullet Stable with 1µF 200µF MLCC output capacitor

Block Diagram



- Integrated fault protections including thermal shutdown and current limit
- Available in compact and cost effective DFN or SOIC package.
- RAA214250 and RAA214290 are pin compatible.
- RAA214250: 500mA version
- RAA214290: 1A version

KEY PRODUCTS Low-Dropout Regulators (LDO)

RAA214020

☑ Low-Noise LDO for Sensitive Circuitry

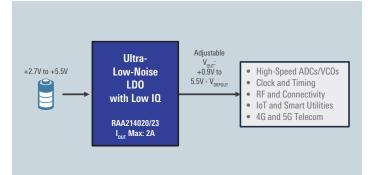
New ultra-low noise LDO minimizes phase noise & jitter in high-performance applications. Excellent Noise Performance

Features

• Input voltage range: 2.7V to 5.5V

- Max. output current: 2A
- Max. dropout voltage: 540mV at 2A and 3.3 Vout
- Low RMS output noise: 6.3µVRMS (10Hz to 100kHz)
- Output voltage adjustable: 0.9V to 5.5V-VDROPOUT
- Noise spectral density:
 - 184nV/ \sqrt{Hz} at 10Hz
 - 79nV/√Hz at 10kHz
- High PSRR for VHEADROOM = 1.7V:
 - 100kHz: 64dB at 2A and 77dB at 500mA
 - 1MHz: 50dB at 2A and 55dB at 500mA

Block Diagram



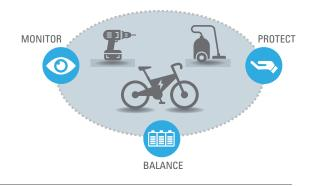
- Operating quiescent current is typically 195µA.
- Stable with 22uF ceramic capacitor
- Built-in Power-Good feature
- RAA214020 Resistor network to set output.
- **RAA214023** Output programed by connecting pins to ground or restive divider network.

KEY PRODUCTS Battery Management

Management and Protection of Lithium-ion Batteries

Protecting, Monitoring, and Balancing Rechargeable Battery Packs

Renesas lithium-ion battery pack monitoring, protection, and balancing ICs are specifically designed to meet the stringent safety, reliability, and performance requirements of portable and battery powered applications such as consumer, industrial, and medical products.



Battery Front End (BFE), Battery Management ICs 🛛

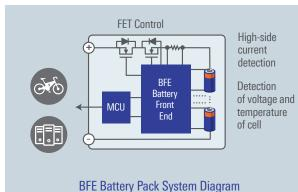
Benefits and Key Features

Protection and Cell Balancing

- Hot plug tolerant
- Over/under-voltage
- Charge/discharge current
- FET control when error detected
- Open-wire detection
- Auto-cell balancing

Host Controlled Features

- Current measurement
- Cell voltage measurement
- Pack voltage measurement
- Temperature measurement
- LED indication by GPIO
- Power supply for MCU



Industrial Battery Front End to Protect, Monitor, and Balance High-Voltage Battery Packs

Up to 16 cell inputs

RAA489206

- Highly integrated: Includes charge pump, high side FET drivers, current measurement, LDO, wake-up logic, internal and external balancing circuits, and LED drivers.
- Hot plug tested and proven via random connection trials
- Reference circuit, sample code, and high degree of integration accelerate battery pack design, testing, and verification.

Features

- VCC = 12V to 59V for 4-16S with high-side FET drivers and 16b ADC
- Internal/external cell balancing
- Cell Measurement +/- 10mV across temperature range
- Low-side current measurement with timer
- 4 LED/GPIO pins
- 2 therm inputs

- Robust, field proven solution for Ebikes and other mobility products
- High BOM integration, including LDO and LED inputs for cost reduction
- Low sleep current consumption

KEY PRODUCTS Battery Management

RAA489204 🖸

Features

- VCC = 10.0V to 65V
- Supports various functional safety features.
- Cell measurement: +/- 10mV
- Cell balancing with internal or external FETs
- Robust daisy chain communications
- Many autonomous functions relieve firmware and MCU load.
- Low power consumption while communicating and in sleep mode

Benefits

- Robust solution in noisy environments
- Easier safety certification
- Overall power budget can be met for High S, Low P applications

Battery Fuel Gauge ICs (FGICs)

Dedicated one-package solution with MCU and AFE provides an intelligent, programmable system for battery management that constantly monitors and protects the battery.

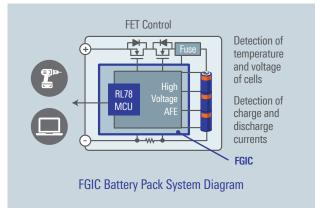
Benefits and Key Features

Safety and Protection Control

- Over/under-voltage
- Charge/discharge current
- FET control when error detected
- Chemical fuse control
- Cell balancing

Remaining Capacity Management

- Current/voltage detection
- Precise coulomb counter
- Deterioration detection
- Calculation and learning of battery capacity
- Current/voltage calibration
- Fault detection/history management



FGIC Block Diagram

Voltage and Current Measurement by Independent A/D Converters

- Current detection: 153 μ A/LSB resolution (18-bit $\Delta\Sigma$ 5 m Ω shunt resistor) support for simultaneous measurement with virtually no temperature drift
- **Voltage/temperature measurement:** 15-bit $\Delta \Sigma$ ADC

High Reliability & High Integration

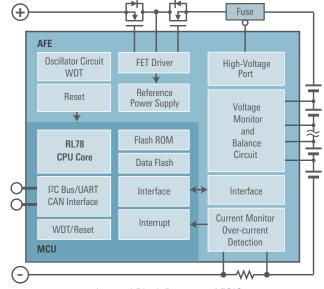
- Built-in FET protection for over-current or short circuit conditions
- Redundant fault detection by both MCU and AFE
- Ability to set lifecycle related limits and maintain battery parameter and operation history using data flash guaranteed for 100,000 erase/write cycles
- Integrated CAN interface and realtime clock (RTC) circuit for industrial apps; ICs can manage date and time in a single device (RAJ240090 and RAJ240100).

Few Parts, Low System Cost

- Supports large-current discharge with N-channel FET drivers.
- Integrated pull-up resistors for thermistor

Extended Battery Life

 Low-power mode with consumption of 25 µA or less and cell balance circuit to maximize battery capacity (RAJ240090 and RAJ240100)



Internal Block Diagram of FGIC

* Specifications are subject to change without notice.

Battery	Fuel	Gauge	ICs
----------------	------	-------	-----

Cells	Pack Voltage (V)	Part No.	Flash ROM	RAM	Charge/ Discharge FET Control	Serial Interface	I/O	Features	Package
1	2 to 5.5	RAA241200	64 KB	4.0 KB	Low side	I ² C, UART	7	Very compact package (1.871mm x 2.478mm) Very low power consumption (10 $\mu A)$	16WLBGA
0 to 1	0.0 +- 05	RAJ240055	64 KB	4.0 KB			10		2205N
2 to 4	2.2 to 25	RAJ240057	128 KB	7.0 KB	High side	I ² C, UART 12	12 Compact package (4mm x 4mm)	320FN	
2 to E	A to 2E	RAJ240071	32 KB	1.5 KB	Lligh aida		11	Compact package (4mm x 4mm)	320FN
2 to 5	4 to 25	RAJ240075	64 KB	4.0 KB	High side	I ² C, UART	I'C, UARI II	5-cell support	3ZUFN
3 to 8 3 to 10	4 to 50	RAJ240090 RAJ240100	128 KB	7.0 KB	High/low side	I²C, UART, CAN	31	High voltage tolerance, on-chip CAN, low power consumption (25 µA)	64LQFP
3 to 7	4 to 40	RAJ240301	64 KB	5.5 KB	Low side	I ² C, UART	21	GPIO: I/O x 15, input x 2, NOD x 2, HVNOD x 2	48QFP
3 to 10	8 to 50	RAJ240310	64 KB	4.0 KB	Low side	I ² C, UART	15	Compact package (5mm x 5mm) 10-cell support	400FN

APPLICATION SOLUTIONS Smart Solar Battery Charger

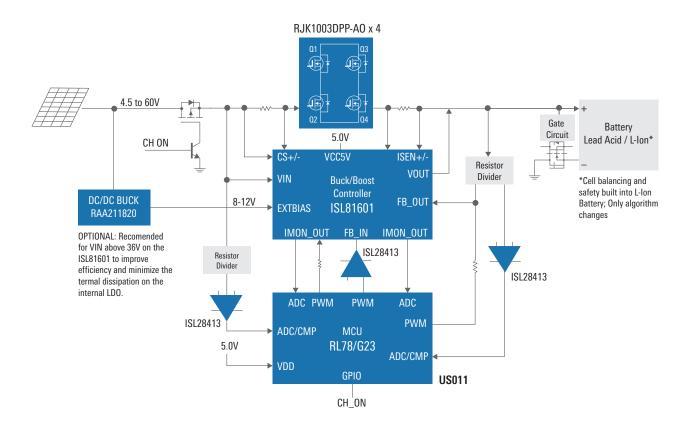
Using the green energy of solar to charge a battery is a very popular application. Solar cells produce a challenge, however, due to the wide variability of the output voltage depending upon the amount of solar energy directed at the panel, temperature and the load on the panel. This solution helps overcome these challenges while protecting and maximizing battery life.

Reference Solution – System Benefits

- MPPT Algorithm maximizes power usage from solar panel
- Buck-boost architecture charges the battery even when the solar panel's voltage is below the battery voltage
- Programmable charge rates to support various modes such as fast-charge and trickle-charge
- Up to 60V input and adjustable output voltage of 0.8V to 60V
- Monitors battery status and protects battery from damage caused by over-charging

	BOM	List for	Reference	Design
--	-----	----------	-----------	--------

ISL28413	Quad General Purpose Micropower, RRIO Operational Amplifier
RAA211820	Integrated FET 75V, 2A Synchronous Buck Regulator with Internal Compensation and Programmable Frequency
ISL81601	60V Bidirectional 4-Switch Synchronous Buck-Boost Controller
RL78/G23	New Generation RL78 General-Purpose Microcontrollers with Further Refined Low-Power Performance and Expanded Peripheral Functions



APPLICATION SOLUTIONS **AC Servo**

This Renesas AC servo solution integrates motor control and EtherCAT design to support high-speed and high-precision motor control through synchronizing time-sensitive industrial Ethernet communications. This solution is composed of three blocks: system control, power drive and motor encoder, which are physically isolated while maintaining a high degree of interconnect. By utilizing the high-performance RZ/T2L, RZ/T2M or RZ/N2L microprocessor, this monolithic solution design outperforms traditional two-chip platforms on performance and cost.

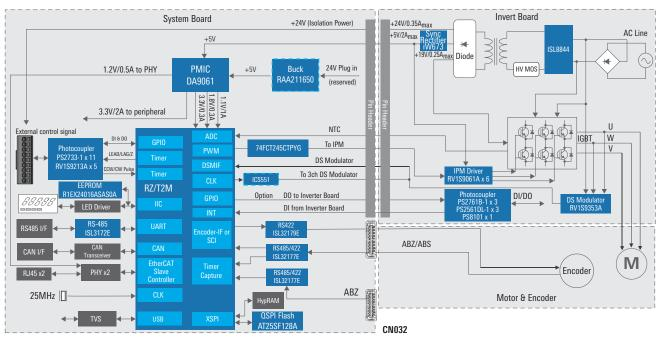
Reference Solution – System Benefits

- Customers can easily implement motor control using the CiA 402 drive profile via EtherCAT and referring to this solution board.
- 2-in-1 chip design, removes additional FPGA, optimized solution cost
- Renesas offers over 50% of this solution's BOM, alleviating delivery concerns in sourcing from multiple vendors

BOM List for Reference Design

RZ/T2M	High-performance Multi-function MPU Realizing High-speed Processing and High Precision Control for Industrial AC Servos and Controllers
RZ/N2L	Integrated TSN-Compliant 3-Port Gigabit Ethernet Switch Enables Various Industrial Applications to Easily Implement Industrial Ethernet and TSN
DA9061	PMIC Designed for Applications Requiring up to 6A Continuous Current
RAA211650	60V 5A Integrated Switching Regulator
ISL32177E	QUAD, ±16.5kV ESD Protected, 3.0V to 5.5V, RS-485/RS-422 Receivers

ISL32179E	Quad, $\pm 16.5 kV$ ESD Protected, 3.0V to 5.5V, Low Power, RS-422 Transmitters
ISL3172E	±15kV ESD Protected, 3.3V, Full Fail-Safe, Low Power, High Speed or Slew Rate Limited, RS-485/RS-422 Transceivers
RV1S9213A	IPM Drive Photocouplers (Optocouplers)
RV1S9353A	Optically Isolated Delta-Sigma Modulator
R1EX24016A	Two-wire serial interface 16k EEPROM (2-kword \times 8-bit)
PS2761B-1	4-PIN SOP Photocoupler Operating Ambient Temperature 110°C
PS2561DL-1	DIP Photocoupler Operating Ambient Temperature 110°C
PS8101	1 Mbps, High CMR Analog Output Type 5-PIN SOP (SO-5) Photocoupler
RV1S9061A	IPM Drive Photocouplers (Optocouplers)
iW673	Digital Green-Mode Synchronous Rectifier Controller
AT25SF128A	128Mbit, 2.7V Minimum SPI Serial Flash Memory with Dual I/O Support
ISL8844A	High Performance Industry Standard Single-Ended Current Mode PWM Controller
RZ/T2L	High-Performance MPU Realizing High-Speed and High- Precision Real-Time Control with EtherCAT



*Optional MPU's: RZ/T2L or RZ/N2L

APPLICATION SOLUTIONS 3-Phase Smart Electric Meter

An energy meter is a necessity for the Industrial and Green revolutions. The 3-phase or polyphase meter is used for heavy industrial and high electricityconsuming homes.

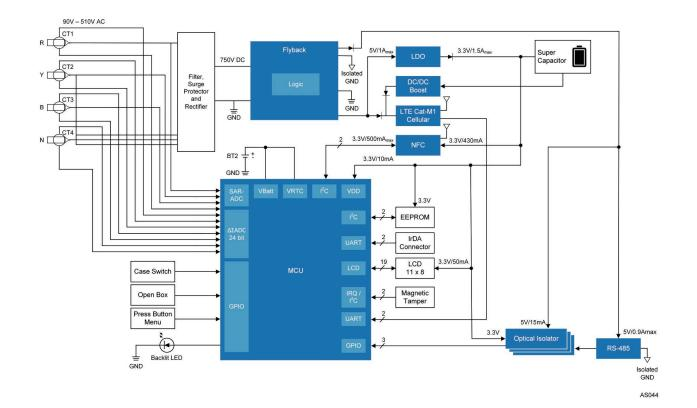
Despite the mechanical meter's ruggedness, which led to market dominance even in modern times, the increasing demand for automatic meter reading (AMR) capability as well as the requirement of less susceptibility against tampering attempts drove the development of smart meters, electronic meters with enhanced, easier mechanisms for remote data acquisition and processing.

A tamper-proof and connected system provides a lot of advantages to users regarding information about their energy consumption.

Reference Solution – System Benefits

Magnetic tamper-proof
High voltage operation
Last gasp power source
Remote data acquisition

iW1821	1200V AccuSwitch™ AC/DC Digital Primary-Side Converter for Three-Phase Industrial Applications up to 12W
RA2A2	48MHz Arm® Cortex®-M23 Ultra-Low Power General-Purpose Microcontroller with Rich Peripherals
RAA214020	5.5V 2A Ultra Low Noise, High PSRR, LDO
ISL91107	High Efficiency Buck-Boost Regulator with 3.6A Switches
RYZ024A	LTE Cat-M1 Cellular IoT Module for Global Deployment
PTX105R	Mid-power, Multi-protocol NFC Forum Compliant Reader
PS2514L-1	High-speed Switching/High Isolation Voltage Photocoupler Series
ISL8485	5V, Half Duplex, 5Mbps, RS-485/RS-422 Transceiver



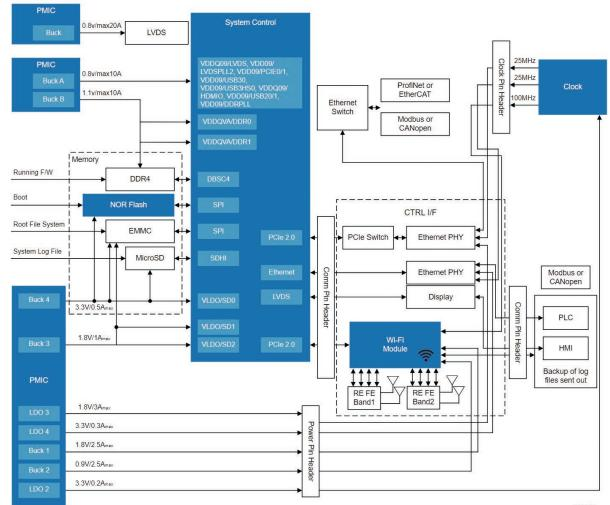
APPLICATION SOLUTIONS Industrial Gateway with Wi-Fi 6

This solution shows the capability and features of an ultra-high performance MPU with quad-core Arm[®] Cortex[®]-A57 and quad-core Arm[®] Cortex[®]-A53 CPUs, rich peripheral supports LVDS, PCIe, and memory I/F like Gigabit Ethernet, DDR, USB 3.0, SD, etc. Power and clock design is simple and saves on PCB size. High-performance, highly integrated Wi-Fi 6 (802.11ax) R2 single PCIe chip delivers the best Wi-Fi network with flexibility and reliability.

Reference Solution – System Benefits

- On-field data processing: Super strong MPU + Wi-Fi 6 module connect; meanwhile, an RZ/G2H MPU supports memory bandwidth performance exceeding 50GB/s, able to realize fastest data transmission for on-field programmable logic controller (PLC) application. The Wi-Fi chip can drive up to 4.8Gbps PHY/data link speed.
- High integration PMIC: Simplified system power design and PCB size, 3-chipset covers all power tree.
- High integration clock: Simplified system clock design and limited time jitter.

DA9213	Multiphase 20A Output Current
DA9214	Multiphase 2x 10A Output Current Synchronous Dual Step- Down Converter
DA9062	PMIC Designed for Applications Requiring up to 8.5A
AT25SF128A	128Mbit, 2.7V Minimum SPI Serial Flash Memory with Dual I/O Support
RZ/G2H	Ultra-High Performance Microprocessors with Quad-Core Arm Cortex-A57 and Quad-Core Arm Cortex-A53 CPUs, with 3D Graphics and 4K Video Encoder/Decoder
CL8040	Wi-Fi 6 Concurrent Dual Band 4T4R PCle Chip
5X1503	MicroClock Programmable Clock Generator with Embedded Crystal



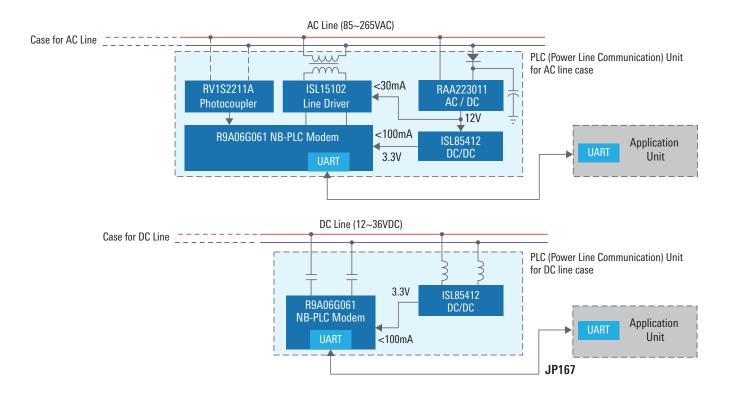
APPLICATION SOLUTIONS Hi-Speed & Long-Distance Power Line Communication Unit for AC Line/DC Line

Power Line Communication (PLC) is a communication method that uses power lines as the medium, so it is possible to build a system quickly at low cost. Using this method, communication data can be propagated through AC or DC power lines. For example, building automation can be realized using existing AC power lines in the building. Alternatively, DC power lines can be used for communication between devices, reducing device harnesses. Renesas provides a narrow-band PLC modem IC, R9A06G061, which enables high-speed communication over 1Mbps and stable long-distance communication over 1km for peer-to-peer networks.

Reference Solution – System Benefits

- The PLC unit can be configured using Renesas products, including the R9A06G061 PLC modem, line driver, and AC/DC and DC/DC regulators.
 For a DC line, the PLC unit can be configured in a small size of about 3cm square. The PLC unit actual schematics, BOM lists and Gerber data are also ready.
- Evaluation boards optimized for AC lines and DC lines are available. A "Performance Test Tool" and sample application software are available which run on the evaluation board. Customers can immediately develop and evaluate a PLC system. Renesas also prepares board schematics, BOM lists and PCB layout guides to support customer development.

R9A06G061	High Speed Narrow Band Power Line Communication Modem IC
RV1S2211A	DC Input/Single Transistor Output Photocouplers (Optocouplers)
ISL15102	Single Port, PLC Differential Line Driver
RAA223011	700V AC/DC Regulator with Ultra-Low Standby Power and up to 5W Output Power
ISL85412	Wide VIN 150mA Synchronous Buck Regulator



APPLICATION SOLUTIONS Gigabit Industrial Ethernet System-on-Module

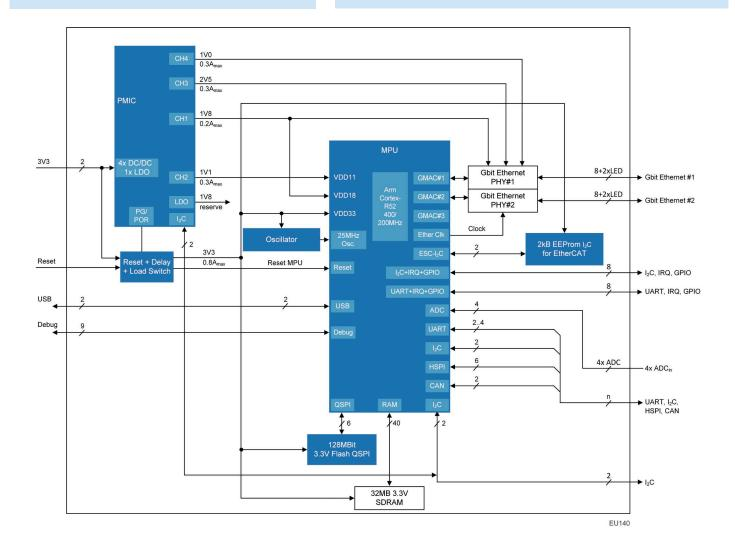
The industrial market highly appreciates "stamp-type" proven-to-work MPU system-on-modules (SoMs), where customers can build their own unique peripherals around them. Renesas provides such a module and carrier board for this type of solution, resulting in a massive reduction of time-to-market, development cost and risk on the customer side.

Reference Solution – System Benefits

BOM List for Reference Design

- Stamp-type SoM module
- Ready, proven-to-work, includes all needed components
- Can directly be soldered on customer carrier board as a "stamp" on a letter
- Single 3.3V supply by dedicated PMIC OTP settings for RZ/N2L and RZ/T2M MPUs
- Integrated memory 16MB QSPI flash + 32MB SDRAM, 2kx8 EEPROM, 2x industrial Ethernet Gigabit interface

DA9083 Six-channel Configurable System Power Management IC GreenPAK[™] Programmable Mixed-Signal Matrix with P-FET SLG46117 Power Switch with Discharge XL 1000fs Quartz-based PLL Oscillator AT25SF128A 128Mbit, 2.7V Minimum SPI Serial Flash Memory with Dual I/O Support RZ/N2L Integrated TSN-Compliant 3-Port Gigabit Ethernet Switch Enables Various Industrial Applications to Easily Implement Industrial Ethernet and TSN Two-wire serial interface 16k EEPROM (2-kword × 8-bit) R1EX24016A



APPLICATION SOLUTIONS 240W 48V Extended Power Range AC/DC Adapter a

This power supply design delivers a robust 240W output in alignment with the USB Power Delivery (PD) 3.2 extended power range (EPR) standard, catering to diverse power supply requirements and adhering to European regulations mandating the use of USB Type-C universal chargers for various portable electronic devices.

Reference Solution – System Benefits

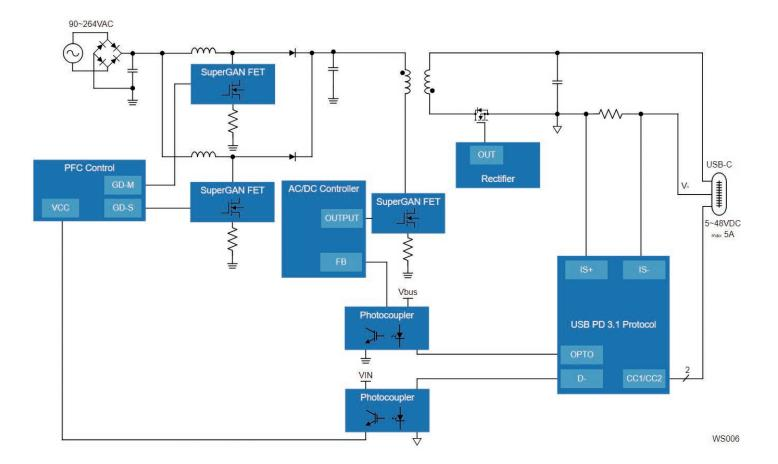
BOM List for Reference Design

•	Delivers maximum power per USB specifications	
	(48V/5A)	

 Zero voltage switching (ZVS) minimizes switching loss for high efficiency (>94% at 28V, 5A)

• Enhanced power density reduces size and weight while achieving improved thermal management

R2A20132SP	Critical Conduction Mode Interleave PFC Control IC
TP65H150G4LSG	650V 150m Ω SuperGaN $^{\circ}$ FET in PQFN88
iW9801	100W+ Digital Zero Voltage Switching RapidCharge™ AC/DC
	Controller, Compatible with Transphorm GaN
TP65H070G4PS	650V 70mΩ SuperGaN® FET in TO-220
PS2381-1	4-PIN LSOP Photocoupler Operating Ambient Temperature 115°C
iW676	Digital Synchronous Rectifier
iW780	Secondary-Side USB Power Delivery 3.1 Protocol and Interface
	IC for Single and Multi-port Adapters up to 240W



APPLICATION SOLUTIONS Low-Cost USB-C & USB PD 100W Power Supply

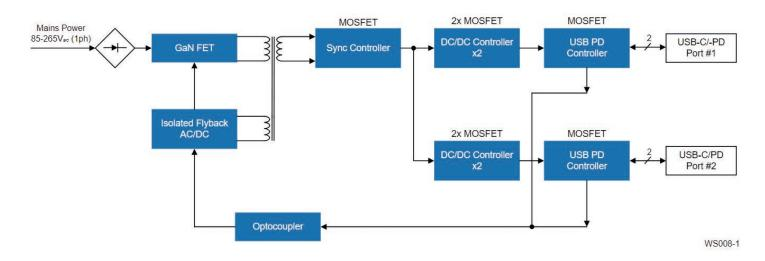
with Multiple Outputs

USB-C and USB Power Delivery (PD) became the standard for power supply of mobile devices. These designs implement low-cost single and dual port USB-C and USB PD 3.1 power adapters with 5-20V/5A 100W dual outputs or a 5-28V/5A 140W single output. The designs feature BOMs optimized for cost and power efficiency to minimize the size and price of the adapter.

Reference Solution – System Benefits

- Works with any USB-C sink
- Supports USB PD 3.1 automatic voltage/power negotiation
- AC Input Range: 90-264VAC
- Integrated power factor control
 100W Dual DC Output Variant: 5V/3A, 9V/3A, 15V/3A, 20V/3.25A/5A
- 140W DC Output Variant: 5V/3A, 9V/3A, 15V/3A, 20V/5A, 28V/5A
- Standby Power <300mW
- Meets DOE Level VI requirement for dual port operation
- Max Ripple <200mV_{PP}
- Low cost chargers and/or power source for Mobile Phones and Tablets and any USB-C sink

TP65H150G4LSG	650V 150m Ω SuperGaN $^{\circ}$ FET in P Ω FN88
iW3627	Digital Constant-Voltage Offline PWM Controller with Power Factor Correction for 100W+ Applications
PS2381-1	4-PIN LSOP Photocoupler Operating Ambient Temperature 115°C
iW610	Digital Synchronous Rectifier Controller Works in High-Side and Low-Side Rectification Configurations to Optimize Magnetics
ISL8117	Synchronous Step-Down PWM Controllers
iW780	Secondary-Side USB Power Delivery 3.1 Protocol and Interface IC for Single and Multi-port Adapters up to 240W



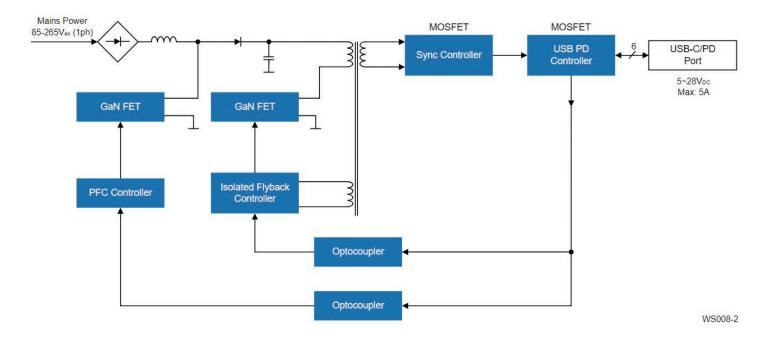
APPLICATION SOLUTIONS Low-Cost USB-C & USB PD 140W Power Supply with Multiple Outputs

USB-C and USB Power Delivery (PD) became the standard for power supply of mobile devices. These designs implement low-cost single and dual port USB-C and USB PD 3.1 power adapters with 5-20V/5A 100W dual outputs or a 5-28V/5A 140W single output. The designs feature BOMs optimized for cost and power efficiency to minimize the size and price of the adapter.

Reference Solution – System Benefits

- Works with any USB-C sink
- Supports USB PD 3.1 automatic voltage/power negotiation
- AC Input Range: 90-264V_{AC}
- Integrated power factor control
 100W Dual DC Output Variant: 5V/3A, 9V/3A,
- 15V/3A, 20V/3.25A/5A • 140W DC Output Variant: 5V/3A, 9V/3A, 15V/3A, 20V/5A, 28V/5A
- Standby Power <300mW
- Meets DOE Level VI requirement for dual port operation
- Max Ripple <200mV_{PP}
- Low cost chargers and/or power source for Mobile Phones and Tablets and any USB-C sink

TP65H150G4LSG	650V 150m Ω SuperGaN $^{\circ}$ FET in PQFN88
R2A20133DSP	Critical Conduction Mode PFC Control IC
iW9801	100W+ Digital Zero Voltage Switching RapidCharge ^{TM} AC/DC
	Controller, Compatible with Transphorm GaN
PS2381-1	4-PIN LSOP Photocoupler Operating Ambient Temperature 115°C
iW610	Digital Synchronous Rectifier Controller Works in High-Side and
	Low-Side Rectification Configurations to Optimize Magnetics
iW780	Secondary-Side USB Power Delivery 3.1 Protocol and Interface
	IC for Single and Multi-port Adapters up to 240W



APPLICATION SOLUTIONS Zero Standby Power 65W USB-C Adapter with Single and Dual Output

Designed with USB PD 3.1 technology, this ultra-compact USB Type-C adapter delivers 65W of power using adaptive quasi-resonant (QR) operation and multimode control to enhance size, efficiency, and EMI performance. Ideal for travel adapters requiring a lightweight and small form factor, its dual-port capability enables the simultaneous charging of two devices, reducing the need for multiple chargers while on the go. The Zero Standby Power (ZSP) design allows users to leave the charger plugged in without power consumption during idle periods.

Reference Solution – System Benefits

 Zero Standby Power (ZSP) Optional dual-port USB-C output

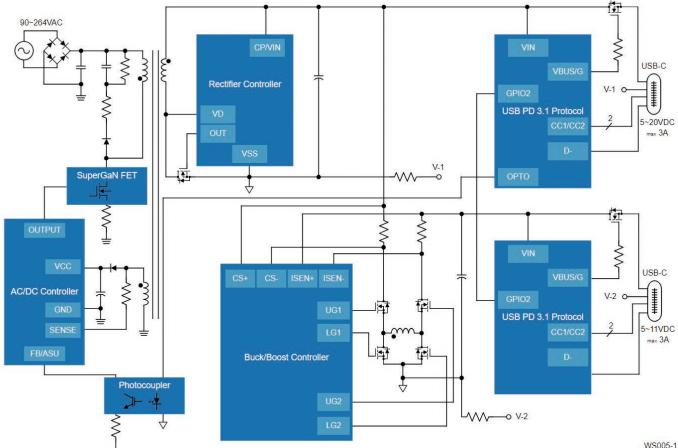
• Adaptive guasi-resonant (QR) operation and

• Low cost chargers and/or power source for Mobile Phones and Tablets and any USB-C sink

 Ultra-compact size • Low system cost

multi-mode control

iW9870	GaN Digital Quasi-Resonant AC/DC Flyback Controller for Zero Standby Power RapidCharge Power Supplies up to 140W
	Stanuby rower napluGharge rower Supplies up to 140W
TP65H150G4LSG	650V 150mΩ SuperGaN® FET in PQFN88
PS2381-1	4-PIN LSOP Photocoupler Operating Ambient Temperature 115°C
iW610	Digital Synchronous Rectifier Controller Works in High-Side and
	Low-Side Rectification Configurations to Optimize Magnetics
ISL81401A	40V Unidirectional 4-Switch Synchronous Buck-Boost Controller
iW780	Secondary-Side USB Power Delivery 3.1 Protocol and Interface
	IC for Single and Multi-port Adapters up to 240W



APPLICATION SOLUTIONS 3.6kW Bi-directional Digital Power System area

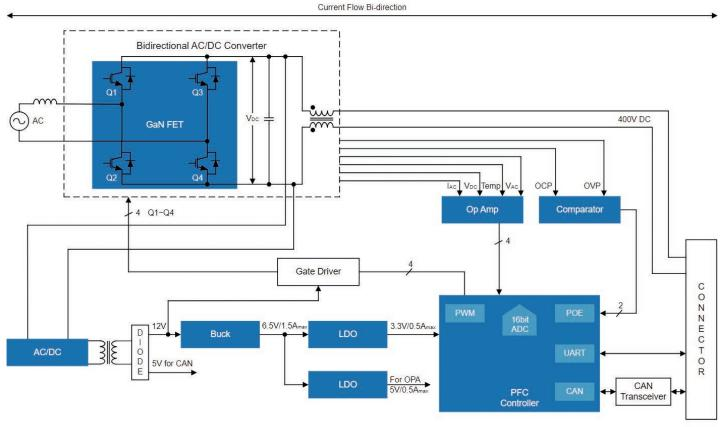
This system, utilizing Renesas high-performance Arm[®] Cortex[®]-M33 MCU and 650V GaN FET, achieves 3.6kW bi-directional power conversion through two designs: totem-pole bridgeless power factor correction (PFC) topology to realize bi-directional digital AC/DC power conversion. The PFC is followed by a Dual-Active Bridge (DAB) isolated DC-DC converter described in the next page.

Reference Solution – System Benefits

BOM List for Reference Design

- High-performance RA6T2 MCU and GaN FET to achieve high-performance Bi-direction power conversion
- Renesas basic digital power software algorithm package to helps customers easily develop their solutions
- Renesas total solution helps customer get their products to market faster
- Target Application: Energy storage, EV/HEV OBC, Power conversion

R7FA6T2BD3CFP	240MHz Arm® Cortex®-M33 for motor and inverter control solutions
RAA211250	4.5V to 30V input voltage range and adjustable output voltage,5A Buck
RAA214250	20V, 500mA Linear Regulator
iW9864	Digital Quasi-Resonant AC/DC Controller for Zero Standby Power RapidCharge™ Power Supplies up to 140W
TP65H035G4WS	650V, 35 m Ω gallium nitride (GaN) FET
UPC277G2	Comparators Utilizing CMOS Process Suitable for Low Voltage, Low Power Consumption, and Fast Response
READ2302G	High Drivability & High Slew Rate Operational Amplifier



CN028-1

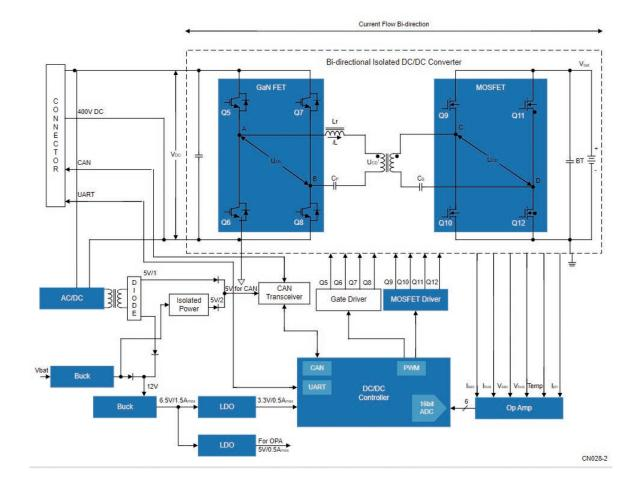
APPLICATION SOLUTIONS 3.6kW Bi-directional Digital Power PFC System

This system is based on Renesas high-performance RA6T2 ARM core MCU and 650V GaN FETs to achieve bi-directional power conversion. The Dual-Active Bridge (DAB) topology realizes bidirectional digital isolated DC/DC conversion.

Reference Solution – System Benefits

- High-performance RA6T2 MCU and GaN FET to achieve high-performance Bi-direction DC/DC power conversion
- Renesas basic digital power software algorithm package assists the customer to easily develop their solution
- Renesas provides a total solution to help customers with a reference design
- Target Application: Energy storage, EV/HEV OBC, Power conversion

R7FA6T2BD3CFP	240MHz Arm [®] Cortex [®] -M33 for motor and inverter control solutions
RAA211820	Integrated FET 4.5V to 75V, 2A Buck
RAA211250	4.5V to 30V input voltage range and adjustable output voltage,5A Buck
RAA214250	20V, 500mA Linear Regulator
ISL8843A	Single-Ended Current Mode PWM Controller with 3% Current Limit and Military Temp Grade Option
HIP2211	100V, 3A Source, 4A Sink, High Frequency Half-Bridge Drivers
RJK1001DPP-A0	N-Channel Mosfet 100 V, 80 A
TP65H035G4WS	650V, 35 m Ω gallium nitride (GaN) FET
READ2302GSP	High Drivability & High Slew Rate Operational Amplifier



LOOK-UP TABLE WITH POWER ATTACHED Industrial

Power Attach for Industrial MCU Families: RL78, RX, RA

RL78 Family

MCU Series & Simplified MCU Requirements*1	Input Source	Regulator Type	Part No.	CFP*2
RL78G (General Purpose)	Coin Cell	Low IQ Boost	ISL9116B	NO
High-Speed Operation Mode, Max VDD, 105°C: 17.6mA (Nominal VDD: 1.6-5.5V)	Li-ion Cell	Buck-Boost	ISL9122A	NO
RL78L (LCD Driver)	USB or 5V Rail	Fixed Output Voltage LDO/Low Noise LDO	RAA214401/RAA214023	YES
High-Speed Operation Mode, Max VDD, 85°C: 8.5mA (Nominal VDD 1.6-5.5V)	12 V Rail	Fixed Output Voltage LDO	RAA214401	YES
RL78/I1E (ASSP Sensing)	24V Rail	Buck Converter	RAA214403	NO
High-Speed Operation Mode, Max VDD, 125°C: 8.7mA (Nominal VDD: 2.4-5.5V)	48V Rail	Buck Converter	RAA211605	YES
RL78/I1D (ASSP Detector)/RL78/H1D (ASSP Medical)	72V Rail	Buck Converter	RAA211803	NO
High-Speed Operation Mode, Max VDD, 105°C: 8.7 mA (Nominal VDD: 1.8-5.5V)	AC Outlet 120/240 V	AC-DC Converter	RAA223012	YES

*1 Simplified power requirements assume worst-case current consumption. Customers to verify actual use-cases

*2 CFP: Common Foot-Print with other parts available on the market

RX Family

MCU Series & Simplified MCU Requirements*1	Input Source	Regulator Type	Part No.	CFP*2
RX100/200 High-Speed Operation Mode, Max VDD, 85°C, All peripherals: 80mA (Nominal VDD 1.8-5.5V)	Coin Cell	Low IQ Boost	ISL9116B	NO
	Li-ion Cell	Buck-Boost	ISL9122A	NO
	USB or 5V Rail	Fixed Output Voltage LDO/Low Noise LDO	RAA214401/RAA214023	YES
	12 V Rail	Fixed Output Voltage LDO	RAA214401	YES
	24V Rail	Buck Converter	RAA214403	NO
	48V Rail	Buck Converter	RAA211605	YES
	72V Rail	Buck Converter	RAA211803	NO
	AC Outlet 120/240 V	AC-DC Converter	RAA223012	YES
RX600 (Mainstream) High-Speed Operation Mode, Max VDD, 105°C, Full operation: 270mA (Nominal VDD 2.7-5.5V) RX700 (Flagship) High-Speed Operation Mode, Max VDD, 105°C, Full operation:319mA (Nominal VDD 2.7-5.5V)	Coin Cell	Low IQ Boost	ISL9116B	NO
	Li-ion Cell	Buck-Boost	ISL9122A	NO
	USB or 5V Rail	Buck Converter	RAA808013	YES
	12 V Rail	Buck Converter	RAA211230	YES
	24V Rail	Buck Converter	RAA211412	YES
	48V Rail	Buck Converter	RAA211605	YES
	72V Rail	Buck Converter	RAA211820	NO
	AC Outlet 120/240 V	AC-DC Converter	RAA223011	YES

*1 Simplified power requirements assume worst-case current consumption. Customers to verify actual use-cases

*2 CFP: Common Foot-Print with other parts available on the market

RA Family

MCU Series & Simplified MCU Requirements*1	Input Source	Regulator Type	Part No.	CFP*2
RA2 (Arm® Cortex®-M23) High-Speed Operation Mode, Max VDD, 85°C: 28.5mA (Nominal VDD: 1.6-5.5V) RA4 (Arm® Cortex®-M4 or -M33) High-Speed Operation Mode, Max VDD, 85°C: 50mA/95mA (5.5V/3.6V) (Nominal VDD: 1.6-5.5V or 2.7-3.6V)	Coin Cell	Low IQ Boost	ISL9116B	NO
	Li-ion Cell	Buck-Boost	ISL9122A	NO
	USB or 5V Rail	Fixed Output Voltage LDO/Low Noise LDO	RAA214401/RAA214023	YES
	12 V Rail	Fixed Output Voltage LDO	RAA214401	YES
	24V Rail	Buck Converter	RAA214403	NO
	48V Rail	Buck Converter	RAA211605	YES
	72V Rail	Buck Converter	RAA211803	NO
	AC Outlet 120/240 V	AC-DC Converter	RAA223012	YES
RA6 (Arm [®] Cortex [®] -M4 or –M33) High-Speed Operation Mode, Max VDD, 105°C: 150mA (Nominal VDD: 2.7-3.6V)	Coin Cell	Low IQ Boost	ISL9116B	NO
	Li-ion Cell	Buck-Boost	ISL9122A	NO
	USB or 5V Rail	Buck Converter	RAA808013	YES
	12 V Rail	Buck Converter	RAA211320	YES
	24V Rail	Buck Converter	RAA211412	YES
	48V Rail	Buck Converter	RAA211605	YES
	72V Rail	Buck Converter	RAA211820	NO
	AC Outlet 120/240 V	AC-DC Converter	RAA223011	YES
RA8 (Arm [®] Cortex [®] -M85) High-Speed Operation Mode, Max VDD, 125°C: 632mA (Nominal VDD: 1.68-3.6V) (both in DCDC mode and External VDD mode)	Coin Cell	Low IQ Boost	ISL91117	NO
	Li-ion Cell	Buck-Boost	ISL91127	NO
	USB or 5V Rail	Buck Converter	RAA808013	YES
	12 V Rail	Buck Converter	RAA211250	YES
	24V Rail	Buck Converter	RAA211450	NO
	48V Rail	Buck Converter	RAA211630	NO
	72V Rail	Buck Converter	RAA211835	NO
	AC Outlet 120/240 V	AC-DC Converter	RAA223021	YES

*1 Simplified power requirements assume worst-case current consumption. Customers to verify actual use-cases

*2 CFP: Common Foot-Print with other parts available on the market

LOOK-UP TABLE WITH POWER ATTACHED Industrial

MPU Family RZ: Maximum Performance for HMI, Industrial Network and AI applications

Human Machine Interface



RZ/A Series 2D Graphics + RTOS



Multimedia / 3D Graphics + Linux

Vision AI



RZ/V Series



Industrial Network



NZ/IN Series

Multi-protocol Industrial Ethernet with Redundancy + Linux/ RTOS

Industrial Realtime Control




Realtime Control + RTOS

RZ MPU Series	MPU Target Application	Input Source	Regulator Type	Part No.
G2H, G2M	General HMI, IoT Gateway (Linux)		DA9092: 4xBucks, 4xLDO, RTC RAA215300: 6xBucks, 3xLDO, 1x1S CHRG DA9080: 4xBucks, 1xLDO, 1xGP ADC SLG51000	DA9092 + RAA215300 or DA9092 + DA9080 + SLG51000
G2N, G2E	General HMI, IoT Gateway (Linux)	5 V (1S Battery, Pre-Regulator Output, 5V Supply Bus)	RAA215300: 6xBucks, 3xLDO, 1x1S CHRG DA9080: 4xBucks, 1xLDO, 1xGP ADC DA9217: 1xDual-Phase Buck SLG51000: 6xLDO	RAA215300 or DA9080 + DA9217 + SLG51000
V2H, V2N	Vision Artificial Intelligence		RAA215300: 6xBucks, 3xLDO, 1x1S CHRG DA9141: 1x Multi-phase (4ph) Buck DA9130: 1x Multi-phase (2ph) Buck	V2H: RAA215300 + DA9141 V2N: RAA215300 + DA9130
V2M, V2MA, V2L	Vision Artificial Intelligence		DA9281: 4xBucks, 3xLDO, DDR VTT RAA215300: 6xBucks, 3xLDO, 1x1S CHRG	RAA215300 or DA9281
G2L, G2LC	General HMI, IoT Gateway (Linux)		DA9281: 4xBucks, 3xLDO, RTC RAA215300: 6xBucks, 3xLDO, 1x1S CHRG	RAA215300 or DA9281
G2UL, Five	General HMI, IoT Gateway (Linux)		DA9062: 4xBucks, 4xLDO, RTC RAA215310: 3xBucks, 4xLDO/LS	DA9062 or RAA215310
A3UL	General HMI (RTOS)		DA9062: 4xBucks, 4xLD0, RTC RAA215310: 3xBucks, 4xLD0/LS	DA9062 or RAA215310
T1, T2M, T2L	Real Time Control	-	PMIC: 4xBucks, 1xLDO, 1xGP ADC	DA9080
A1LU, A2M	General HMI (RTOS)		PMIC: 4xBucks, 1xLDO, 1xGP ADC	DA9080
N2L	Industrial Network		PMIC: 4xBucks, 1xLDO	DA9083

PRODUCT PORTFOLIO Complete Automotive Power Solutions

By joining forces, Renesas, Intersil, IDT and Dialog, have become leaders in embedded solutions and analog mixed-signal products, uniquely positioned to help customers succeed in developing innovative applications in the automotive segment.

Our combined portfolio will contribute to accelerating your development and enabling differentiation, while bringing predictability to your applications.



Power Product Lineup

Power products to cover an expanding range of application fields

	Application Domains						
	ADAS	Cockpit	E/E Architecture	Powertrain	xEV	Chassis & Body	
V	Power Management ICs (PMICs)						
	LED Backlight Drivers						
	Battery Management ICs						
E N E S					Gate Drivers		
Ū	MOSFETs Intelligent Power Devices						

KEY PRODUCTS Automotive Power Products

Power Management ICs

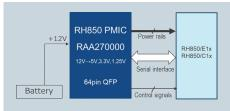
Renesas power management ICs are designed as complementary power solutions for Renesas MCUs and SoCs. Their optimized performance helps to reduce the system BOM cost, PCB mounting area, and system design development time.

Features

Benefits

- Ideal power solution for Renesas MCUs and SoCs. (e.g. RH850/E1x/ C1x/P1x, R-Car Gen3, Gen4)
- Integrated fault diagnosis and monitor functions for ASIL applications
- Optimized specifications help reduce system BOM cost and PCB area.
- Closely aligned MCU/SoC and PMIC solutions help shorten development time.





Battery Management ICs

Best-in-class on-board accuracy

 $(\pm 2.5 \text{mV} \pm 3\sigma \text{ post soldering})$

• ±5V cell input measurement range

• Low-power, high-security daisy chain

(capacitor or transformer coupling)

(ASIL D complex device drivers)

• System-level software drivers/support

ISO 26262 ASIL D support

(for fuel cells and bus bars)

Renesas battery management ICs have superior voltage measurement accuracy (initial accuracy: $<\pm 2.0$ mV) and long-term drift ($<\pm 6$ mV@ 6σ after 15 years on board). ASIL D Battery Management System (BMS) Design Solution available in combination with RH850/P1M.

Features

- Benefits
 - BMS reference design with ISL78714 (BMIC) & RH850/P1M (MCU)
 - Complex software drivers available.
 - Reduced R&D burden.
 - Lower BOM cost
 - Excellent hot-plug performance
 - Excellent long-term drift measurement accuracy
 - Ability to balance all cells simultaneously

BMS Reference Design



Gate Driver Units (GDUs)

RAJ2930004AGM is designed for use with xEV inverter. It can be used together with both IGBTs and SiC MOSFETs. Built-in 3.75kVrms isolator can support power devices with a withstand voltage of up to 1200V.

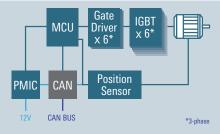
Features

- High Withstand Isolation voltage with Built-in 3.75kVrms isolator
- High CMTI performance at 150 V/ns or higher
- Built-in Protection and fault detection functions: DESAT, UVLO, Fault feedback

Benefits

- Basic functionality achieved with SOIC16 package making it ideal for cost-effective inverter systems.
- High CMTI providing reliable communication and increased noise immunity while meeting the high voltages and fast switching speeds required in inverter systems.

Example Solution Inverter Reference Design with GDU



KEY PRODUCTS Automotive Power Products

LED Backlight Drivers

• 32 channels

of LED applications

• Integrated current sink MOSFETs

• External current sense resistors for

• Comprehensive protection features

flexibility and accuracy in broad range

Advanced technology enables local dimming, high-contrast, high-quality, large displays.

Features

Benefits

- Patented BroadLED[™] adaptive switch technology
- Reduces power dissipation in the driver.
- Maintains operation during LED short with minimal temperature increase.
- Enables use of less costly, loosely binned LED arrays for lower BOM cost.
- AnyMode[™] technology reduces video motion blur.
- 12-bit PWM dimming and 11-bit analog dimming improve dynamic range.



Renesas offers an extensive lineup of power MOSFET products covering a wide range of voltage and current ratings as well as different package types to enable customers building various types of electric equipment to select the optimal device for their specific application. We also supply intelligent power devices (IPD) that power and protect electrical loads throughout a vehicle to enable safer, more robust power distribution.

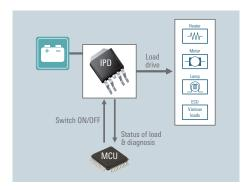
Intelligent Power Devices (IPDs)

Replaces mechanical relays for longer lifetime, smaller size, lighter weight, and extended functionality.

- Features
 - Proven MOSFET and control chip technology in a single package
 - Low ON-resistance and wide SOA
 - Self-protection against short circuit, over-current, and over-temperature
 - Self-diagnostic and monitoring functions
 - High max operating temperature
 - AEC-Q100 qualified and RoHS compliant

- Benefits
 - Mechanical relay replacement offering better lifetime, size, weight and functionality
 - Switching of high currents of more than 30A
 - Easy control by MCU with reduced power consumption
 - Contributes to high system reliability with integrated smart protection.
 - Efficient drive of resistive, inductive, or capacitive loads

Example Solution IPD outputs power supply and protects itself & loads.



APPLICATION SOLUTIONS **EVs/HEVs**

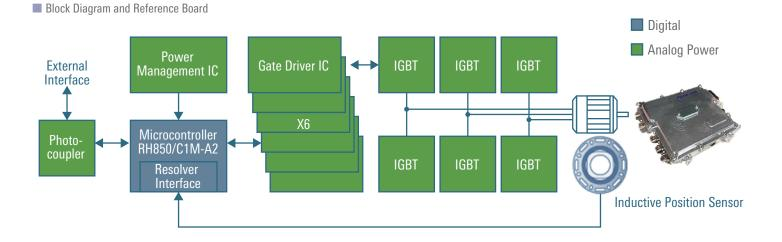


The electrification of the powertrain is mandatory to comply with emission regulation. In addition to mild and full hybrid vehicles, the share of fully electric cars is increasing. Renesas' robust, reliable and safe powertrain solutions help to manage efficient use of energy for the applications mentioned above. Renesas offers many xEV inverter reference solutions.

Reference Solution – System Benefits

- Practical inverter specification for xEV 100kW class motors
- Reference solution kit including Inverter reference design, software, model based design, and calibration tool
- Functions and performance verified on Renesas dynometer test bench
- 3.9L compact volume due to highly integrated products and temperature management
- Superior power efficiency: 99% of maximum inverter efficiency
- Functions proven in real car demo

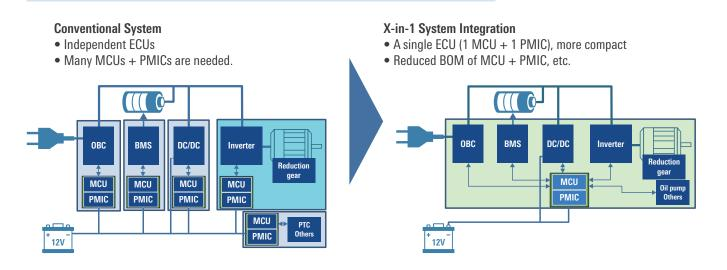
RH850/C1M-A2	32-bit microcontroller with
	embedded resolver interface and
	motor control IP
RAA270000	Power management IC (PMIC)
R2A25110	Gate driver IC
RV1S27520	Photocoupler
RAJ2930004AGM	Gate driver IC



APPLICATION SOLUTIONS X-IN-1 System Integration

Reference Solution – System Benefits

- Realizes cost savings to optimize MCU, PMIC, and peripheral component count.
- Model-based design with sufficient support capability can reduce R&D burden.
- Enables validation with actual motor load environment and combined operation of each unit.



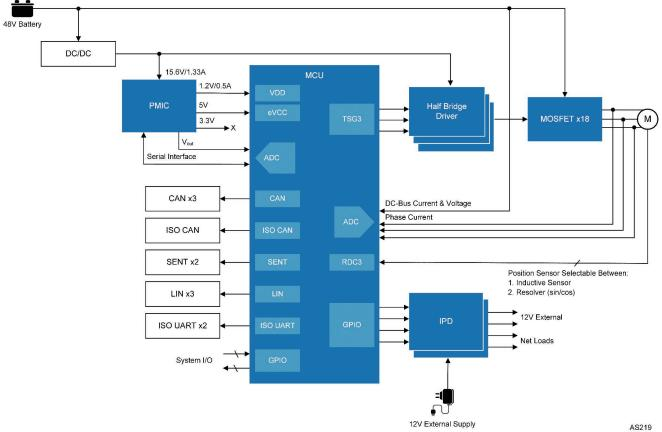
APPLICATION SOLUTIONS Low-Voltage Inverter for 2/3-Wheeler Traction **Motor Control** Z

Renesas' Low Voltage Inverter for 2/3 Wheelers Traction Motor Control solution is a reference design based on an MCU and analog products for high-power 48V motor control applications. The design includes inverter hardware design files (schematics and Gerber) and peripheral sample code (for the motor control unit and resolver-to-digital converter), allowing for fast evaluation and development based on real-life use cases.

Reference Solution – System Benefits

- The power stage can drive up to a 10kW Motor.
- Support is available to scale the 48V power stage of the inverter as per customer requirements.
- Supports connection with vehicle I/O, brake sensor, accelerator, gear, and drive modes along with PWM output for the digital cluster.
- This reference design provides a complete inverter evaluation for motor control application using the RH850/C1M-A1 automotive MCU.
- Includes inverter hardware design files (schematics and Gerber) and peripheral sample code (for the motor control unit and resolver-todigital converter), allowing for fast evaluation and development based on real-life use cases.

RAA270000KFT	Power Management IC (PMIC) for Automotive RH850 MCUs
RH850/C1M-Ax	Microcontroller with G3MH CPU Core Ideal for HEV / EV Motor Control
ISL78434	100V Boot, 4A Peak, Half-Bridge Driver with Single PWM Input and Adaptive Dead Time Control
UPD166029T1J	Intelligent Power Device
RBA250N10CHPF-4UA02	100V – 250A – N-channel Power MOS FET



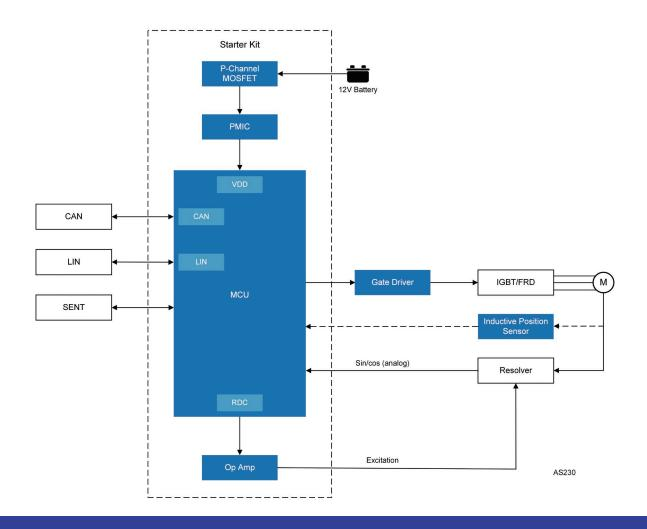
APPLICATION SOLUTIONS Motor Generator System

This system is a high-performance xEV traction motor and regeneration control solution using the RH850/C1M-Ax automotive microcontroller (MCU), supporting ASIL C and incorporating lock-step CPU cores and sophisticated motor control IP (EMU3).

Reference Solution – System Benefits

- Enhances diagnostic features and significantly reduces board area and BOM cost using an embedded resolver-to-digital (RDC) interface on the RH850/C1M-Ax MCU.
- Provides a proven system-design approach through a power management IC (PMIC) specifically designed for the RH850/C series of automotive MCUs, optimizing BOM cost and board space.
- Includes ready-to-start motor control software using the MCU EMU3 and embedded RDC.

NP15P04SLG	Power MOSFETs for Automotive
RAA270000KFT	Power Management IC (PMIC) for Automotive RH850 MCUs
RH850/C1M-Ax	Microcontroller with G3MH CPU Core Ideal for HEV / EV Motor Control
UPC842AMP	Single Power Supply, High-speed, Wide Band, Dual Bipolar Operational Amplifier
R2A25110KSP	Gate Driver for HEV/EV
IPS2550	Inductive Position Sensor for High-Speed Motor Commutation (Automotive)
RAJ2930004AGM	Gate driver IC



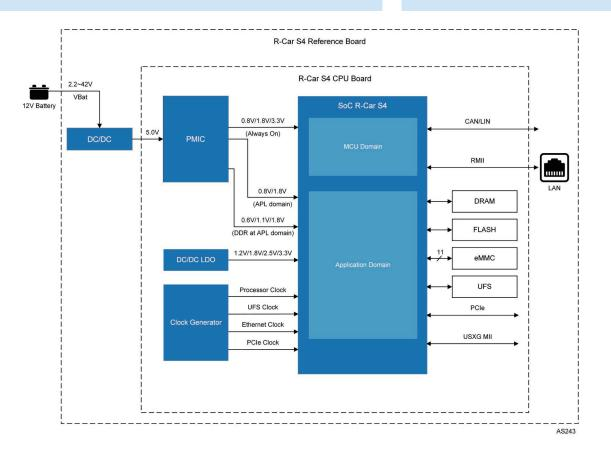
APPLICATION SOLUTIONS Automotive Communication Gateway Platform

This solution provides a complete reference design with hardware and software for automotive gateway applications to support the electrical/electronic (E/E) architecture. It provides an integrated system that controls an ever-increasing number of vehicle functions in all areas of vehicle control.

Reference Solution – System Benefits

- Reduces the board size and BOM costs through MCU core integration into the systemon-chip (SoC) and uses a single board to control both the MCU domain and application SoC domain, which previously required separate devices.
- The reference board consists of a CPU board with a core SoC, power management IC (PMIC) and memory, and an interface board, enabling support for a variety of networks.
- Supports 16 channels of CAN FD (can be used as 16 channels of local interconnect network (LIN) and 8 channels of single edge nibble transmission (SENT) by multifunction), 2 channels of FlexRay, 2 channels of PCIe v4.0 x2 lanes, and 3 channels of 5G-USXGMII for Ethernet.
- The core system is realized by installing the R-Car S4 automotive SoC, LPDDR4x-3200 memory, and HyperFlash[™] memory on the CPU board.
- Flexible clock generator capable of generating 12 outputs, PCIe Gen 1-4 clocks for automotive applications, and Universal Flash Storage (UFS) clocks to support multiple channels in a single device.

RAA271041	Cold Crank Boost and Buck Controller with Drivers for ASIL-D Automotive Applications
RAA271005	Automotive 11ch Safe SoC PMIC with Extremely Low Quiescent Current
ISL78233	3A Compact Synchronous Buck Regulator
ISL78310	High Performance 1A LDO
ISL78322	Dual 2A/1.7A Low Quiescent Current 2.25MHz High Efficiency Synchronous Buck Regulator
RC22112A	FemtoClock Clock Generator
R-Car-S4	Automotive System-on- Chip (SoC) for Car Server/ Communication Gateway



APPLICATION SOLUTIONS Solid State Automotive Power Distribution Module with E-Fuse

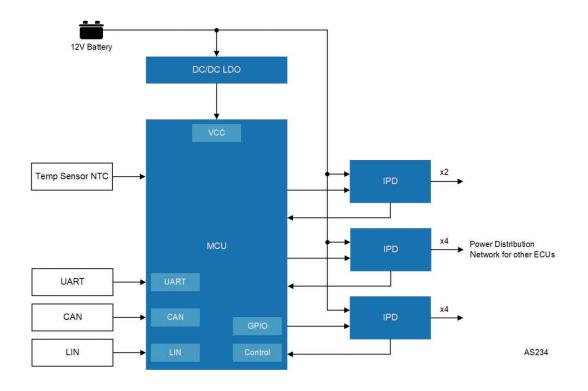
Renesas provides an efficient power distribution network solution based on Intelligent Power Device (IPD) technologies. The intelligent protection and diagnostic functions of the IPDs increase the safety level over mechanical relays. This solution optimizes wiring harnesses and improves reliability by adding current monitoring capabilities.

Reference Solution – System Benefits

- Reduce the size and weight of a fuse box by integrating 10 output channels on a compact-sized board, aligning with the smart e-fuse concept.
- E-fuses offer maintenance-free load and wire protection that can be configured and adapted to a variety of cables. Significant higher accuracy of the e-fuses reduces the weight of the wire harness.
- The software-based e-fuse is activated from the current-sense feedback of the IPD to the MCU. The MCU is programmed to implement the fuse function.
- A safe parking mode^{*1} can be emulated by switching on the IPD and setting the MCU into a low-power mode.

*1 Parking mode represents a car parking situation where selected channels need to be active with minimum power consumption.

ISL78301	40V, Low Quiescent Current, 150mA
	Linear Regulator for Automotive
	Applications
RL78/F14	Microcontrollers with Low Consumption Current for Automotive Applications
	ourient for Automotive Applications
RAJ2800024H11HPF	Intelligent Power Device for automotive
	Application
UPD166033T1U	Intelligent Power Device
UPD166027T1J	Intelligent Power Device
RAJ2810024H12HPD	Intelligent Power Device



APPLICATION SOLUTIONS Zone-ECU Virtualization Solution Platform

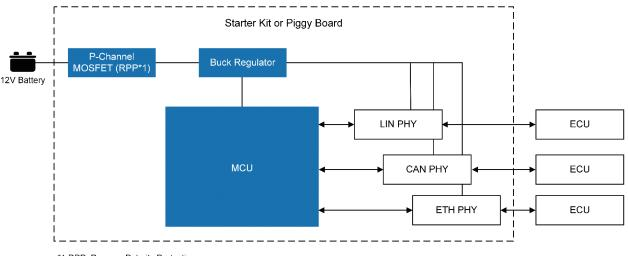
The RH850/U2x Zone-ECU Virtualization Platform is a development platform that provides a pre-integrated solution, including relevant software (SW) products and tools. This platform enables automotive customers to take a ready-to-go approach for individual Zone-ECU projects.

Reference Solution – System Benefits

- Significantly reduced development effort based on a pre-built solution, resulting in less cost and reduced development risk.
- Combines the MCU hardware (HW) key features for Zone, such as hypervisorsupport, safety, security, QoS, and more with the outstanding SW product portfolio and SW competence of ETAS, based on a collaboration between ETAS and Renesas.
- Provides a SW-first solution to enable the integration of multiple applications into a single ECU, that are safely and securely separated from each other to ensure the highest degree of freedom from interference.
- Provides a "ready-to-run" configuration showcasing different Virtual Machine (VM) configurations (single core, multi-core and multi-VM per core) by a PC-hosted application.

BOM	List	for	Reference	Desian

NP20P06SLG	Power MOSFETs for Automotive
ISL78208	Wide VIN Dual Standard Buck Regulator with 3A/3A Continuous Output Current
ISL78234	4A Compact Synchronous Buck Regulator
RH850/U2A	Zone/Domain Microcontroller Series



*1 RPP: Reverse Polarity Protection

Note: This block diagram shows the hardware portion of the Zone-ECU Virtualization Solution Platform. Download the relevant documentation for more details of the software.

AS248

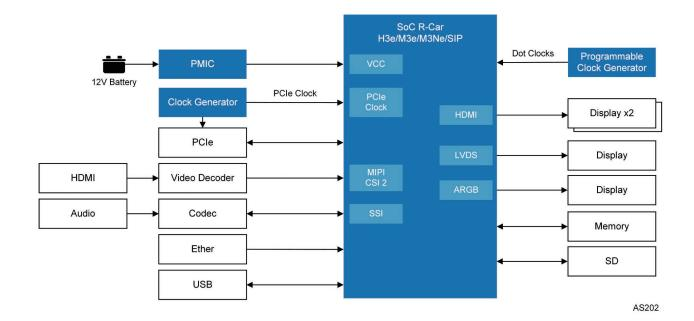
APPLICATION SOLUTIONS High-End Cockpit & Infotainment Solution

This combination of the R-Car (H3/M3/M3N) system-on-chip (SoC), power management IC (PMIC), and programmable clock generator allows for a versatile solution. They enable scalable cockpit and infotainment solutions that support high image quality, multiple video display outputs, and a wide variety of memory interfaces all in one design.

Reference Solution – System Benefits

- A versatile system that enables scalable cockpit and infotainment solutions that support high image quality, multiple video display outputs, and a wide variety of memory interfaces.
- Flexible clock generators can generate any clock frequency from 1MHz to 350MHz and allow a single device to replace several discrete clock circuits, saving BOM cost and reducing PCB area.
- A flexible power supply can support a wide range of multicore SoCs and integrate full power rail management with multiple sleep modes for an optimized solution.
- Reduces R&D cost and development time using PMICs verified for R-Car SoCs.

DA9063-A	PMIC for Quad-Core Application Processors
DA9223-A	Automotive-Grade 0.8mm Pitch Multiphase Buck Converter
DA9224-A	Automotive-Grade 0.8mm Pitch Multiphase Buck Converter
9FGV0841	8-output 1.8 V PCIe Gen1–4 Clock Generator with Zo=100 ohms
R-Car-H3e	R-Car H3/H3e/H3e-2G High-end Automotive System-on-Chip (SoC) for In-vehicle Infotainment and Integrated Cockpit
R-Car-M3Ne	R-Car M3N/M3Ne/M3Ne-2G Automotive System-on-Chip (SoC) Ideal for Medium-Class Automotive Computing Systems
R-Car-M3e	R-Car M3/M3e/M3e-2G Automotive System-on-Chip (SoC) Ideal for Medium-Class Automotive Computing Systems
5P49V60	$VersaClock^{\circledast}6EProgrammableClockGeneratorforAutomotive$



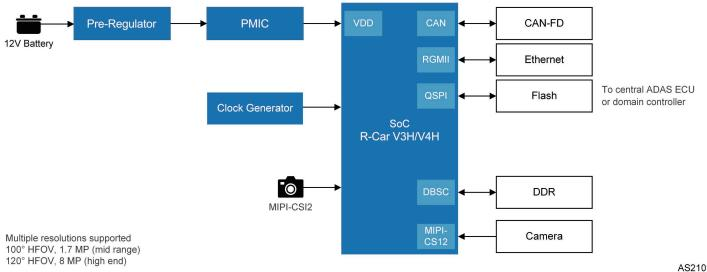
APPLICATION SOLUTIONS ADAS Front Camera Solution ΓŻ

This open front camera solution features Renesas' R-Car V3H System-on-Chip (SoC). This all-in-one scalable camera platform targets the latest Euro New Car Assessment Program (NCAP) and Chinese Car Safety Assessment Program (C-NCAP) requirements, such as automatic emergency braking, forward collision warning, lane keeping assist, and traffic sign recognition.

Reference Solution – System Benefits

- Turnkey end-to-end solution for NCAP on front camera application (ASIL B).
- Optimized solution offers low BOM and reduces the customer's R&D effort.
- A variety of perception software is available from partners (Cartica, Phantom AI, and StradVision) which greatly reduces R&D turnaround time (TAT) and efforts.
- Other possible extensions include surround view, driver monitoring, augmented reality video, and radar fusion to enhance supported driving functions.
- Highest TOPS/Watt performance with deep learning engine for object detection, classification algorithms, and real-time AUTOSAR support.
- PMIC optimized for R-Car V3x with higher efficiency and functional safety (FuSa) features.

RAA271050	4A, High Efficiency Synchronous Buck Regulator for Automotive Applications
RAA271000	General-Purpose SoC PMIC for Automotive Applications
RAA271005	Automotive 11ch Safe SoC PMIC with Extremely Low Quiescent Current
5P35023	VersaClock® 3S Programmable Clock Generator
5P49V60	VersaClock® 6E Programmable Clock Generator for Automotive
R-Car-V3H	SoC Optimized for Automotive Application in Stereo Front Cameras
R-Car V4H	Best-in-Class Deep Learning at Very Low Power, System-on-Chip for Automated Driving Level 2+/Level 3



LOOK-UP TABLE WITH POWER ATTACHED **Automotive**

Power Attach for RH850 Family

МСИ	ASIL (MCU)	PMIC	ASIL (Power)	Input Source	Regulator Type
RH850/F1x ASIL B	ASIL B	RAA271082	ASIL B	12V Rail	Buck Converter
		Coming Soon	ASIL D		Buck/Boost
RH850/P1x	ASIL D	RAA270005	ΩM	12V Rail	Buck Converter
RH850/C1x	ASIL D	RAA270000	ΩM	12V Rail	Buck Converter
RH850/U2x	ASIL D	Coming Soon	ASIL D	12V Rail	Buck/Boost

Power Attach for R-Car Gen3

SoC	ASIL (SoC)	PMIC	ASIL (Power)	Input Source	Regulator Type
R-Car E3e	ASIL B	RAA271050	ASIL D	12V Rail	Buck Converter
		DA9224A DA9063A	QM	5V Rail	
		Coming Soon	ASIL D		
R-Car M3e	ASIL B	ISL78264	QM	12V Rail	Buck Controller
		RAA271040	ASIL D		
		DA9214A DA9063A	QM	5V Rail	Buck Converter
		RAA271000 Coming Soon Coming Soon	ASIL D		Buck Converter Buck Controller Power Stage
R-Car H3e	ASIL B	ISL78264	QM	12V Rail	Buck Controller
		RAA271040	ASIL D		
		DA9063A DA9213A DA9214A	ΩM	5V Rail	Buck Converter
		RAA271000 Coming Soon Coming Soon	ASIL D		Buck Converter Buck Controller Power Stage
R-Car V3M	ASIL B	RAA271050	ASIL D	12V Rail	Duck Commentant
		Coming Soon	ASIL D	5V Rail	Buck Converter
R-Car V3H	ASIL C	RAA271050	ASIL D	12V Rail	Buck Controller
		RAA271000	ASIL D	5V Rail	

Power Attach for R-Car Gen4

SoC	ASIL (SoC)	PMIC	ASIL (Power)	Input Source	Regulator Type
R-Car S4	ASIL D	RAA271041	ASIL D	12V Rail	Buck/Boost
h-Gar 34	ASIL D	RAA271005	ASIL D	5V Rail	Buck Converter
		RAA271050	ASIL D	12V Rail	Buck Converter
R-Car V4H	ASIL D	RAA271005 Coming Soon Coming Soon	ASIL D	5V Rail	Buck Converter Buck Controller Power Stage

MEMO

50-51



Renesas Electronics Corporation TOYOSU FORESIA, 3-2-24 Toyosu, Koto-ku, Tokyo 135-0061, Japan

Notice

- Descriptions of circuits, software and other related information in this document are provided only to illustrate the operation of semiconductor products and application examples. You are fully responsible for the incorporation or any other use of the circuits, software, and information in the design of your product or system. Renesas Electronics disclaims any and all liability for any losses and damages incurred by you or third parties arising from the use of these circuits, software, or information. 2 Renesas Electronics hereby expressly disclaims any warranties against and liability for infringement or any other claims involving patents, copyrights, or other intellectual property rights of third parties, by or arising from the use of Renesas Electronics products or technical information described
- This document by captural document of an antibact of information of the model of th
- 5 You shall not alter, modify, copy, or reverse engineer any Renesas Electronics product, whether in whole or in part. Renesas Electronics disclaims any and all liability for any losses or damages incurred by you or third parties arising from such alteration, modification, copying or reverse engineering
- Renessas Electronics products are classified according to the following two quality grades: "Standard" and "High Quality". The intended applications for each Renessas Electronics product depends on the product's quality grade, as indicated below 6. Computers; office equipment; communications equipment; test and measurement equipment; audio and visual equipment; home electronic appliances; machine tools; personal electronic equipment; industrial robots; etc. "Standard":

This Duality: Transportation equipment automobiles, trains, ships, etc.), traffic clority (traffic lights), large-scale communication equipment, key financial terminal systems; safety control equipment; etc. Unless expressly designated as a high reliability product or a product for harsh environments in a Renesas Electronics data sheet or other Renesas Electronics document, Renesas Electronics products are not intended or authorized for use in products or systems that may pose a direct threat to human life or bodily injury (artificial life support devices or systems; surgical implantations; etc.). or may cause serious property damage (space system; undersea repeaters; nuclear power control systems; aircraft control systems; we plant systems; military equipment; etc.).

- Indicating of body many particular ne subject vertices of systems, subject minipartications, etc.), or may cloue service of system, indicated spectra, indicated spectra is nuclear body of systems, indicated spectra is a system indicated spectra is a spectra is a system indicated spectra is a Use not initiated as in the second of the initiated because of the initiated as a memory builded in the second of the second of
- When using Renesas Electronics products, refer to the latest product information (data sheets, user's manuals, application notes, "General Notes for Handling and Using Semiconductor Devices" in the reliability handbook, etc.), and ensure that usage conditions are within the ranges specified by Renesas Electronics with respect to maximum ratings, operating power supply voltage range, heat dissipation characteristics, installation, etc. Renesas Electronics disclaims any and all liability for any malfunctions, failure or accident arising out of the use of Renesas Electronics products 8. outside of such specified ranges.
- Athrough Renessa Electronics endeavors to improve the quality and reliability of Renessas Electronics products, semiconductor products have specific characteristics, such as the occurrence of failure at a certain rate and malfunctions under certain use conditions. Unless designated as a high reliability product or a product for harsh environments in a Renessa Electronics data sheet or other Renessas Electronics document, Renessas Electronics products are not subject to radiation resistance design. You are responsible for implementing safety measures to guard against the possibility of bodily injury, injury or damage caused by fire, and/or danger to the public in the event of a failure or malfunction of Renessas Electronics products, such as safety design for hardware and software, including but not limited to redundancy, fire control and malfunction prevention, appropriate q
- Treatment for aging degradation or any other appropriate measures. Because the evaluation of microcomputer software alone is very difficult and impractical, you are responsible for evaluating the safety of the final products or systems manufactured by you. Please contact a Renesas Electronics sales office for details as to environmental matters such as the environmental compatibility of each Renesas Electronics product. You are responsible for carefully and sufficiently investigating applicable laws and regulations that regulate the inclusion or use of controlled substances, including without limitation, the EU RoHS Directive, and using Renesas Electronics products in compliance with all these applicable laws and regulations. Renesas Electronics disclaims any and all liability for damages or losses occurring as a result of your
- noncompliance with applicable laws and regulations. Renexase Electronics products and encouperational. The second of the sec 11.
- It is the responsibility of the buyer of distributor of Reneasa Electronics products, or any other party who distributes, disposes of, or otherwise sells or transfers the product to a third party, to notify such third party in advance of the contents and conditions set forth in this document. This document shall not be reprinted, reproduced or duplicated in any form, in whole or in part, without prior written consent of Reneasa Electronics. Please contact a Reneasa Electronics sales office if you have any questions regarding the information contained in this document or Reneasa Electronics. 12.

- (Note 1) "Renesas Electronics" as used in this document means Renesas Electronics Corporation and also includes its directly or indirectly controlled subsidiaries

. (Note 2) "Renesas Electronics product(s)" means any product developed or manufactured by or for Renesas Electronics

Contact Us https://www.renesas.com/contact-us



Renesas Electronics Corporation

www.renesas.com

(Rev.5.0-1 2020.10)