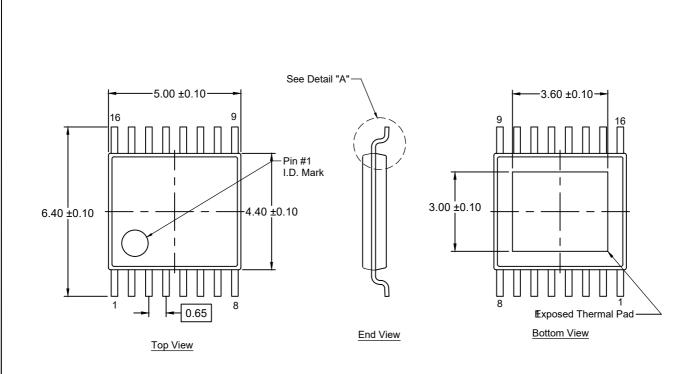
Package Outline Drawing

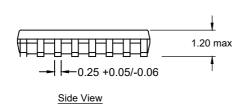


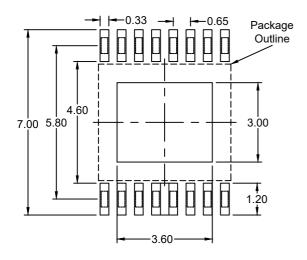
M16.173C HV0016AB

16-HTSSOP 5.0 x 4.4 x 1.2 mm Body, 0.65 mm Pitch Epad 3.6 X 3.0 mm

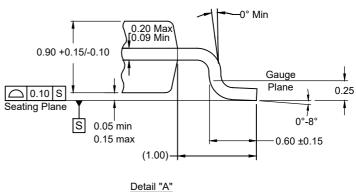
Rev01, Date Created: Apr 2, 2025







Typical Recommended Land Pattern



Notes:

- 1. JEDEC compatible.
- 2. All dimensions are in mm and angles are in degrees.
- 3. Use ±0.05 mm for the non-toleranced dimensions.
- 4. Foot length is measured at gauge plane 0.25 mm above seating plane.